

# UAE NATIONAL HEALTH WORKFORCE ACCOUNT (NHWA) REPORT 2019-2020



MINISTRY OF HEALTH & PREVENTION (MOHAP)
STATISTICS & RESEARCH CENTRE



#### 1. CONTRIBUTORS

- Ministry of Health & Prevention
- Ministry of Education
- Ministry of Education Higher Education
- Ministry of Presidential Affairs
- Ministry of Human Resources & Emiratisation
- Commission for Academic Accreditation
- Dubai Health Authority
- Dubai Healthcare City
- Department of Health Abu Dhabi
- Federal Authority for Government Human Resources
- Federal Competitiveness & Statistics Center
- World Health Organization

#### 2. KEY INDIVIDUALS

#### 2.1 AUTHOR

#### Varunendra Swarup Verma

Business Analyst Statistics and Research Centre Ministry of Health & Prevention

#### 2.2 REVIEWERS

#### Dr. Alya Zaid Mohammed Harbi

Director Statistics & Research Centre Ministry of Health & Prevention

#### Dr. Tayba Mohammed Alawadi

Director Health Services Planning and Health Economics Ministry of Health & Prevention

#### **Dr Mohammed Mustafa**

Health Projects Expert Health Services Planning and Health Economics Ministry of Health & Prevention

#### Hend Ali Ibrahim Al Mulla

Head of Statistics Section Statistics and Research Centre Ministry of Health & Prevention

#### 3. ACKNOWLEDGEMENT

We would like to express our sincere thanks and appreciation to all departments of the Ministry of Health and Prevention, esteemed Ministries and other Governmental and Private authorities, who contributed generously towards the collection and confirmation of the data in this report. Without their support and experience, this report would not have been possible.

#### 4. FOREWORD

The Statistics and Research Centre (SARC) of MOHAP have prepared the report for the World Health Organization (WHO) devised National Health Workforce Account (NHWA) programme for UAE for the calendar year 2019 and 2020. Technical details of this entire programme can be viewed at <a href="https://www.who.int/hrh/documents/brief">https://www.who.int/hrh/documents/brief</a> nhwa handbook/en/

This report contains information about the below areas of NHWA:

- Definition, characteristics and purpose behind implementation of this programme for UAE.
- Indicator values affecting health labour market cutting across education, labour workforce and population needs.
- Module wise detailed description and values of each indicator.
- Key comparisons of NHWA indicator values between UAE and other countries.
- MOHAP recommendations for addressing areas of concern with health workforce policies.
- Challenges faced by us during implementation.

The rationale behind presenting this report is for obtaining a holistic view of the UAE health workforce situation in terms of workforce statistics, skill and specialization adequacy, key policy regulations and information systems. We present the distinguishing aspects of UAE health workforce along with challenges and improvement areas, which when addressed, will catapult UAE's health workforce to the greatest heights of population satisfaction and worker efficacy.

One of the limitations of this report is that we could not publish results for all of the NHWA indicators because those data items were not available with the identified stakeholders. This has been highlighted in the chapter 16 relating to Challenges with NHWA implementation. We are highly optimistic that these pending areas shall be addressed in the subsequent NHWA edition.

## 5. ABBREVIATIONS & ACRONYMS

Abbreviation	Full Form
CPD	Continuing Professional Development
DHA	Dubai Health Authority
DHCC	Dubai Health Care City
DOH	Department of Health – Abu Dhabi
FAHR	Federal Authority for Government Human Resources
FCSC	Federal Competitiveness and Statistics Center
HIS	Health Information System
HRHIS	Human Resource for Health Information System
HWF	Health Workforce
IHR	International Health Regulation
IPE	Inter-professional Education
MOE	Ministry of Education
MOE – HE	Ministry of Education – Higher Education
МОНАР	Ministry of Health & Prevention
MOHRE	Ministry of Human Resources & Emiratisation
SDG	Sustainable Development Growth
UHC	Universal Health Coverage
WHO	World Health Organization

# 6. TABLE OF CONTENTS

1.	COI	NTRIBUTORS	1
2	KEY 2.1 2.2	AUTHORREVIEWERS	2
3.	ACk	(NOWLEDGEMENT	3
4.	FOF	REWORD	4
5.	ABE	REVIATIONS & ACRONYMS	5
6.	TAB	LE OF CONTENTS	6
7.	LIST	OF FIGURES	10
8.	LIST	OF TABLES	11
9.	CHA	APTER 1: INTRODUCTION TO NATIONAL HEALTH WORKFORCE ACCOUNT	12
9	).1	Definition	12
g	).2	Characteristics	12
Ç	).3	Purpose	
	).4	Benefits	
10.	CHA	APTER 2: NHWA MODULES	14
11.	CHA	APTER 3: NHWA UAE INDICATORS VALUES	15
12.	CHA	APTER 4: MODULE 1 – ACTIVE HEALTH WORKFORCE STOCK	20
1	2.1	Key Areas	20
1	2.2	Indicator Data	21
1	2.3	Auxiliary Information	28
	12.3	3.1 Covid-19 Impact on Health Workers (2020)	28
1	2.4	Module Summary	29
	12.4	Active Health Workforce Stock – Key Facts	29
13.	CHA	APTER 5: MODULE 2 – EDUCATION & TRAINING	30
1	3.1	Key Areas	30
1	3 2	Indicator Data	31

13.3	Auxiliary Information	34
13.	3.1 Education and Training - Data (2019)	34
13.	3.2 Education and Training – Data (2020)	34
13.4	Module Summary	35
13.	4.1 Education & Training – Key Facts	35
14. CH	APTER 6: MODULE 3 - EDUCATION & TRAINING REGULATION AND	
ACCREE	DITATION	36
14.1	Key Areas	36
14.2	Indicator Data	37
14.3	Module Summary	46
14.	3.1 Education and Training - Regulation and Accreditation - Key Facts (2019,202	20) . 46
15. CH	APTER 7: MODULE 4 – EDUCATION FINANCES	47
15.1	Key Areas	47
15.2	Indicator Data	48
15.3	Module Summary	49
15.	3.1 Education Finances - Key Facts	49
16. CH	APTER 8: MODULE 5 – HEALTH LABOUR MARKET FLOWS	50
16.1	Key Areas	50
16.2	Indicator Data	51
16.3	Auxiliary Information	52
16.	3.1 Healthcare Private Sector Job Vacancies – Data	52
16.4	Module Summary	52
16.	4.1 Health Labour Market Flows - Key Facts	52
17. CH	APTER 9: MODULE 6 – EMPLOYMENT CHARACTERISTICS AND WORKING	
CONDI	FIONS	53
17.1	Key Areas	53
17.2	Indicator Data	54
17.3	Module Summary	61
17.	3.1 Employment Characteristics & Working Conditions - Key Facts	61
18. CH	APTER 10: MODULE 7 - HEALTH WORKFORCE SPENDING & REMUNERATIO	N62
18.1	Key Areas	62
18.2	Indicator Data	63
18.3	Module Summary	63

	18.3	3.1	Health Workforce Expenditure and Remuneration – Key Facts	63
19.	CH	APTE	R 11: MODULE 8 - SKILL-MIX COMPOSITION FOR MODELS OF CARE	64
1	9.1	Key	Areas	64
1	9.2	Ind	icator Data	65
1	9.3	Мо	dule Summary	72
	19.3	3.1	Skill-mix composition for models of care – Key Facts	72
20.	CH	APTE	R 12: MODULE 9 - GOVERNANCE AND HEALTH WORKFORCE POLICIES	73
2	0.1	Key	Areas	73
2	0.2	Ind	icator Data	74
2	0.3	Мо	dule Summary	78
	20.3	3.1	Governance and Health Workforce Policies – Key Facts	78
21.	CH/	APTE	R 13: MODULE 10 – HEALTH WORKFORCE INFORMATION SYSTEMS	79
	1.1		Areas	
	1.2	,	icator Data	
2	1.3		dule Summarydule Summary	
	21.3		Health workforce Information Systems – Key Facts	
22.	CH	APTE	R 14: NHWA INTERNATIONAL COMPARISONS	87
2	2.1	Ove	erview	87
2	2.2	Ger	nder Distribution Indicator	87
	22.2	2.1	Medical Doctor	87
	22.2	2.2	Nursing	88
2	2.3	Cat	egory-wise Health Worker Density indicator	88
	22.3	3.1	Medical Doctor per 10 000 population	88
	22.3	3.2	Nurses and Midwifery per 10 000 population	89
	22.3	3.3	Dentists per 10 000 population	89
	22.3	3.4	Pharmacists per 10 000 population	90
23.	СН	APTE	R 15: MOHAP RECOMMENDATIONS	91
2	3.1	Cap	pability Indicator Status	91
2	3.2	МС	HAP Recommendations	92
	23.2		Recommendation for Accreditation of non-compulsory education and training	
			ns	
	23.2		Recommendation for implementation of accreditation standards for IPE	
	23.2	7 3	Recommendation for integration of CPD into National Education Plan	. 94

	23.2.4	Recommendation for Regulation on Minimum Wage	95
	23.2.5	Recommendation for Regulation on Social Protection	96
	23.2.6	Recommendation for Regulation on Dual Practise	97
	23.2.7	Recommendation for capacity of Field Epidemiology Training Programmes	98
	23.2.8	Recommendation for reporting capabilities of HRHIS for IHR	99
	23.2.9 reporting	Recommendation for reporting capabilities of HRHIS for WHO Code of Practis 100	e
	23.2.10 training i	Recommendation for HRHIS in reporting on outputs from education and nstitutions	. 101
	23.2.11	Recommendation for HRHIS production of geocoded health facility location 102	าร
24.	СНАРТЕ	R 16: CHALLENGES	. 103
2	4.1 Gen	eral Challenges	103
2	4.2 Cha	llenges in NHWA Data Collection	104
	24.2.1	Module 1 – Active Health Workforce Stock	. 104
	24.2.2	Module 2 – Education & Training	. 105
	24.2.3	Module 4 – Education Finances	. 106
	24.2.4	Module 5 – Health Labour Market Flows	. 107
	24.2.5	Module 6 – Employment Characteristics and Working Conditions	. 109

# 7. LIST OF FIGURES

Figure 1 - NHWA Purpose	12
Figure 2 - NHWA Benefits	13
Figure 3 - NHWA Modules	14
Figure 4 - Module 1 Key Areas	20
Figure 5 - Category-wise Manpower UAE chart	22
Figure 6 - Gender-wise Manpower chart	25
Figure 7 - UAE 2020 Health Workforce Covid-19 Impact	28
Figure 8 - Module 2 Key Areas	30
Figure 9 - Module 3 Key Areas	36
Figure 10 - Module 4 Key Areas	47
Figure 11 - Module 5 Key Areas	50
Figure 12 - Module 6 Key Areas	53
Figure 13 - Module 7 Key Areas	62
Figure 14 - Module 8 Key Area	64
Figure 15 - Module 9 Key Areas	73
Figure 16 - Module 10 Key Areas	79
Figure 17 - Medical Doctor - Global Gender Comparison	87
Figure 18 - Nurses - Global Gender Comparison	88
Figure 19 - Global Medical Doctor densities	88
Figure 20 - Global Nurse and Midwife Density	89
Figure 21 - Global Dentists Density	89
Figure 22 - Global Pharmacist Density	90
Figure 23 - Steps for accreditation of IPE	93
Figure 24 - CPD Inclusion process in National Education PlanPlan	94
Figure 25 - IHR Framework	99

# 8. LIST OF TABLES

Table 1 - NHWA UAE Core Indicator values	19
Table 2 - Category-wise Manpower Summary	22
Table 3 - Gender-wise Manpower Summary	
Table 4 - Module Summary - Active Health Workforce Stock	29
Table 5 - Higher Education Course Training Duration	33
Table 6 - Module Summary - Education and Training	
Table 7 - Module Summary - Education and Training Regulation and Accreditation	46
Table 8 - Module Summary - Education Finances	49
Table 9 - Private Sector Vacancies	52
Table 10 - Module Summary - Health Labour Market Flows	52
Table 11 - Self Employed Workforce	58
Table 12 - Module Summary - Employment Characteristics and Working Conditions	61
Table 13 - Module Summary - Skill-mix composition for models of care	72
Table 14 - Module Summary - Governance and health workforce policies	78
Table 15 - Module Summary - Health workforce information systems	86
Table 16 - Capability Indicator Status	91

# 9. CHAPTER 1: INTRODUCTION TO NATIONAL HEALTH WORKFORCE ACCOUNT

#### 9.1 Definition

The National Health Workforce Account (NHWA) is a system developed under the direction of the World Health Organization (WHO) Health Workforce Department using which countries can collect evidence-based data pertaining to the health workforce, which is progressively monitored using a set of indicators. The health workforce data collected encompasses areas such as health workforce stock and distribution, education and training - capacity, regulations and finances, employment characteristics and working conditions, workforce expenditure and remuneration, skill-mix distribution, governance & policies and human resource information systems.

#### 9.2 Characteristics

The NHWA is a data-intensive programme which has the below mentioned characteristics:

- Provides a harmonized and integrated method for health workforce data collection.
- Technically defines a set of indicators for precise data acquisition and analysis.
- Promotes a multi-stakeholder synergistic environment for holistic data generation.
- Improves the interoperability of health information systems spread across multiple public and private entities.
- Creates an official platform for secure dissemination of health workforce indicator data.

#### 9.3 Purpose

The primary purpose of the NHWA programme is to facilitate the standardization and interoperability of health workforce data and track performance towards Universal Health Coverage (UHC).

The health workforce indicator data is collected, reconciled, analyzed, verified and reported in order to meet below objectives:



Figure 1 - NHWA Purpose

The implementation of NHWA programme shall serve following purposes for UAE:

- Achieve the Universal Health Coverage and Sustainable Development Goals milestones.
- First country to report on all NHWA modules.
- Provide best in class services and attain top global leadership in healthcare.
- Achieve holistic development of healthcare education and systems.
- Better planning for dealing with increasing healthcare demand.

#### 9.4 Benefits

The implementation of NHWA provides benefits global, national and regional levels.



Figure 2 - NHWA Benefits

At Global level, NHWA implementation results in below benefits:

- Formulation of evidence-based health workforce plans and policies.
- Data Standardization and interoperability.
- Establishment of a benchmark for health workforce data standards.
- Facilitation of standardized data comparisons against other countries.

At National Level, NHWA implementation results in below benefits:

- Review of National health workforce data.
- Identification of gaps, shortages and mismatches in health workforce data.
- Assessment of existing policies and plans that impact the health workforce.
- Strengthened multi-stakeholder collaboration resulting in creation of inter-sectoral policies, strategies and plans.

At Regional Level, NHWA Implementation results in below benefits:

- Accurate capture of region level health workforce data.
- Facilitation of cross-country capacity building, information and data exchange.
- Aid in sophisticated research about future trends of health workforces regionally.

#### 10. CHAPTER 2: NHWA MODULES

The NHWA contains a set of 78 core indicators, spread over 10 modules that aim to support national-level HWF policies to progress towards UHC and SDGs. The indicators in the 10 modules feed into three crucial labour market components: the education component, the labour force component and the component serving population health needs.

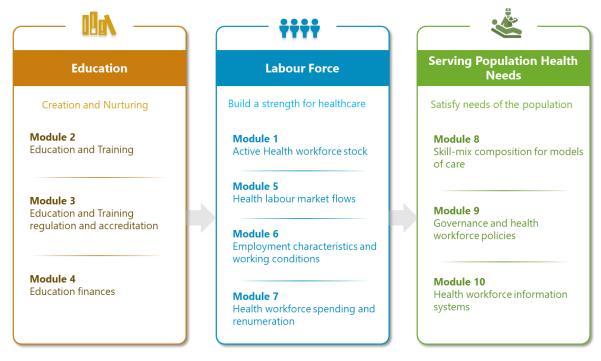


Figure 3 - NHWA Modules

## 11. CHAPTER 3: NHWA UAE INDICATORS VALUES

Indicator Id	Unique Reference Id	Indicator Title	2019 Value	2020 Value	Data Source
1.01	ID_169	Health worker density	132 (per 10 000 population)	142.11 (per 10 000 population)	DOH DHA DHCC MOPA MOHAP
1.03	ID_171	Health worker distribution by age group	<25: 0.60 25–34: 41.84 35–44: 39.98 45–54: 11.68 55–64: 4.39 >=65: 1.5 Percent (%)	<25:1.14 25–34:42.77 35–44:33.00 45–54:16.01 55–64:5.60 >=65:1.48 Percent (%)	Same as above
1.04	ID_172	Female health workforce	64.21 Percent (%)	64.00 Percent (%)	Same as above
1.05	ID_173	Health worker distribution by facility ownership	Public : 34.16 Private : 65.84 Percent (%)	Public: 35.31 Private: 64.69 Percent (%)	Same as above
1.06	ID_174	Health worker distribution by facility type	Hospitals: 44.39 Ambulatory: 34.20 Retail: 9.36 Govt. Admin: 4.75 Others: 4.32 Ancillary: 1.61 Residential: 1.37 Percent (%)	Hospitals: 44.82 Ambulatory: 34.10 Retail: 9.75 Others: 4.61 Govt. Admin: 3.20 Residential: 1.82 Ancillary: 1.69 Percent (%)	Same as above
2.01	ID_178	Master list of accredited health workforce education and training institutions	Yes	Yes	МОЕ

Indicator Id	Unique Reference Id	Indicator Title	2019 Value	2020 Value	Data Source
			<b>General Practitioner</b> Bachelors - 5 (Years)	General Practitioner Bachelors - 5 (Years)	
			Specialist Practitioner Doctorate - 3 (Years)	Specialist Practitioner Doctorate - 3 (Years)	
2.02	ID_179	Duration of education and training	<b>Dentist</b> Masters - 3 (Years)	<b>Dentist</b> Masters - 3 (Years)	Same as above
			Pharmacist Masters - 2 (Years)	Pharmacist Masters - 2 (Years)	
			Nursing Professional Masters - 1.5 (Years)	Nursing Professional Masters - 1.5 (Years)	
3.01	ID_185	Standards for the duration and content of education and training	Yes	Yes	Done
3.02	ID_186	Accreditation mechanisms for education and training institutions and their programmes	Partly	Partly	CAA
3.03	ID_187	Standards for social accountability	Yes	Yes	CAA
3.04	ID_188	Standards for social accountability effectively implemented	Yes	Yes	CAA
3.05	ID_189	Existence of national and/or subnational standards for the social determinants of health in accreditation mechanisms	Yes	Yes	CAA
3.06	ID_190	Standards for interprofessional education	Partly	Partly	CAA
3.07	ID_191	Agreement on accreditation standards	Yes	Yes	CAA
3.08	ID_192	Continuing professional development	Partly	Partly	МОНАР
3.09	ID_193	In-service training	Yes	Yes	CAA

Indicator Id	Unique Reference Id	Indicator Title	2019 Value	2020 Value	Data Source
4.01	ID_194	Total expenditure on higher education	10,170,878,477.65 (AED per year)	8,744,672,232.00 (AED per year)	MOE
4.08	ID_201	Total expenditure on in- service training and continuing professional development	25,696,495.75 (AED per year)	21,541,950 (AED per year)	MOE
5.06	ID_207	Unemployment Rate	4.9 Percent (%)	Not Reported	FCSA
6.01	ID_209	Standard working hours	48 (Hours per 6 days)	48 (Hours per 6 days)	МОНАР
6.03	ID_211	Regulation on working hours and conditions	Yes	Yes	DHA FAHR MOHRE
6.04	ID_212	Regulation on minimum wage	Partly	Partly	DHA FAHR MOHRE
6.05	ID_213	Regulation on social protection	Partly	Partly	DHA FAHR MOHRE
6.06	ID_214	Health worker status in employment	0.75 Percent (%)	0.78 Percent (%)	MOHRE
6.07	ID_215	Regulation on dual practice	Partly	Partly	DHA MOHRE
6.09	ID_217	Measures to prevent attacks on health workers	Yes	Yes	DHA MOHRE
7.06	ID_224	Policies on public sector wage ceilings	Yes	Yes	МОНАР
8.01	ID_226	Percentage of health workforce working in hospitals	44.39 Percent (%)	44.82 Percent (%)	DOH DHA DHCC MOPA MOHAP
8.02	ID_227	Percentage of health workforce working in residential long-term care facilities	1.37 Percent (%)	1.82 Percent (%)	Same as above
8.03	ID_228	Percentage of health workforce working in ambulatory health care	34.20 Percent (%)	34.10 Percent (%)	Same as above

Indicator Id	Unique Reference Id	Indicator Title	2019 Value	2020 Value	Data Source
8.04	ID_229	Specialist surgical workforce	70.43 (per 100 000 population)	68.90 (per 100 000 population)	UAE Level
8.06	ID_231	Existence of advanced nursing roles	Yes	Yes	МОНАР
8.07	ID_232	Availability of human resources to implement the International Health Regulations	Sustainable Capacity	Sustainable Capacity	МОНАР
8.08	ID_233	Applied epidemiology training programme	Limited Capacity	Limited Capacity	МОНАР
9.01	ID_234	Mechanisms to coordinate an intersectoral health workforce agenda	Yes	Yes	МОНАР
9.02	ID_235	Central health workforce unit	Yes	Yes	МОНАР
9.03	ID_236	Health workforce planning processes	Yes	Yes	МОНАР
9.04	ID_237	Education plans aligned with national health plan	Yes	Yes	МОНАР
9.05	ID_238	Institutional models for assessing health care staffing needs	Yes	Yes	МОНАР
10.01	ID_239	HRHIS for reporting on International Health Regulations	No	No	МОНАР
10.02	ID_240	HRHIS for WHO Code of Practice reporting	Partly	Partly	МОНАР
10.04	ID_242	HRHIS for reporting on outputs from education and training institutions	No	No	МОНАР
10.05	ID_243	HRHIS for tracking the number of entrants to the labour market	Yes	Yes	МОНАР

Indicator Id	Unique Reference Id	Indicator Title	2019 Value	2020 Value	Data Source
10.06	ID_244	HRHIS for tracking the number of active stock on the labour market	Yes	Yes	МОНАР
10.07	ID_245	HRHIS for tracking the number of exits from the labour market	Yes	Yes	МОНАР
10.08	ID_246	HRHIS for producing the geocoded location of health facilities	Partly	Partly	МОНАР

Table 1 - NHWA UAE Core Indicator values

# 12. CHAPTER 4: MODULE 1 – ACTIVE HEALTH WORKFORCE STOCK

Overview: This module provides a detailed overview of the below aspects of health workforce:

- Stock The total health workforce within the country as well as within all regions of the country in comparison to total population. This data enables ascertaining adequacy of health workforce for delivering UHC-oriented services.
- Distribution The bifurcation of health workforce across gender and various age groups. The distribution of health workforce based on employment in different types of facilities and facilities ownership. This data enables gap detection in certain occupational sectors and highlights mismatches in geographical or sectoral distribution.
- Migration Focus on quantity of foreign-born and foreign-trained workers in a country thereby revealing amount of reliance on foreign health workforce. This data will assist countries in meeting the GSHRH target of halving dependency on foreign-trained health workers through implementation of WHO Global Code of Practise.

**Kindly Note** - We have not received data for few indicators of this module. Details are present in section: 24.2.1 Module 1 – Active Health Workforce Stock

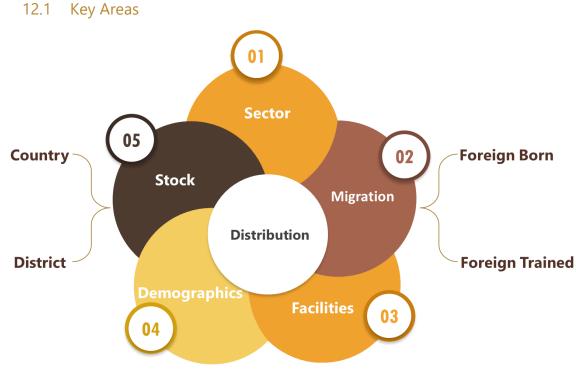


Figure 4 - Module 1 Key Areas

#### 12.2 Indicator Data

Indicator Id	1.01		
Unique Reference Id	ID_169		
Name	Health worker density		
Definition	Number of health workers per 10 000 population inclusive of Medical Doctors, Dentists, Nurses, Pharmacists and Technicians.		
Numerator	Number of health workers, defined in headcounts		
Denominator	Total population		
Value	132 (2019) 142.11 (2020)		
Unit	Per 10 000 population		
Level	UAE		
Comments	2020 Health Workforce Density includes additional Health Workers recruited in 2020 specially for COVID-19.		
Data Sources	Department of Health (DOH) Dubai Health Authority (DHA) Dubai Healthcare City (DHCC) Ministry of Health and Prevention (MOHAP) Ministry of Presidential Affairs (MOPA)		
Related Facts	<ul> <li>Manpower is the common terminology used in the UAE in relation to Health Workforce data.</li> <li>Above data has been chiefly derived and aggregated from the Licensing Systems of the mentioned data sources.</li> <li>The Ministry of Health &amp; Prevention (MOHAP) presents its health workforce data based on 2 systems; namely BAYANATI (HRHIS system for all Federal Ministries) and Licensing System.</li> <li>Any Administrative/Managerial worker data has been excluded in the density.</li> </ul>		

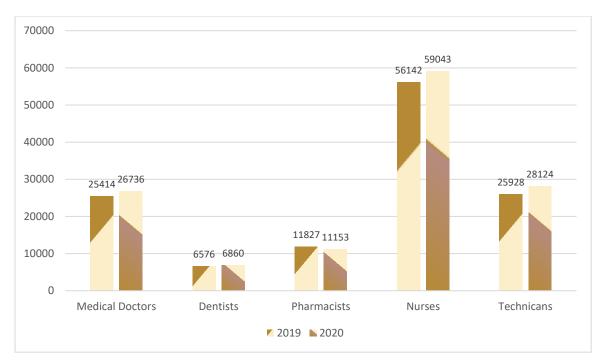


Figure 5 - Category-wise Manpower UAE chart

	2019		2020		Increase%
Category	Total	Per 10 000 population	Total	Per 10 000 population	Year On Year
<b>Medical Doctors</b>	25414	27	26736	28.80	5.20
Dentists	6576	7	6860	7.39	4.32
Pharmacists	11827	12	11153	12.02	-5.70
Nurses	56142	59	59043	63.61	5.17
Technicians	25928	27	28124	30.30	8.47
Total	125887	132	131916	142.11	4.79

Table 2 - Category-wise Manpower Summary

Indicator Id	1.03			
Unique Reference Id	ID_171			
Name	Health worker distribution by age group			
Definition	Percentage of health workers in different age groups as mentioned below: <ul> <li>&lt;25</li> <li>25-34</li> <li>35-44</li> <li>45-54</li> <li>55-64</li> <li>&gt;=65</li> </ul>			
Numerator	Number of health workers in a specific age group			
Denominator	Total number of health workers, defined in headcounts			
Value	(2019)  <25: 0.60  25-34: 41.84  35-44: 39.98  45-54: 11.68  55-64: 4.39  >= 65: 1.50	(2020)  <25: 1.14 25-34: 42.77 35-44: 33.00 45-54: 16.01 55-64: 5.60 >= 65: 1.48		
Unit	Percent (%)			
Level	UAE			
Data Sources	Department of Health (DOH) Dubai Health Authority (DHA) Dubai Healthcare City (DHCC) Ministry of Health and Prevention (MOHAP) Ministry of Presidential Affairs (MOPA)			

Indicator Id	1.04		
Unique Reference Id	ID_172		
Name	Female health workforce		
Definition	Percentage of female health workers in health workforce.		
Numerator	Number of female health workers		
Denominator	Total number of male and female health workers, defined in headcounts		
Value	64.21 (2019) 64.00 (2020)		
Unit	Percent (%)		
Level	UAE		
Data Sources	Department of Health (DOH) Dubai Health Authority (DHA) Dubai Healthcare City (DHCC) Ministry of Health and Prevention (MOHAP) Ministry of Presidential Affairs (MOPA)		

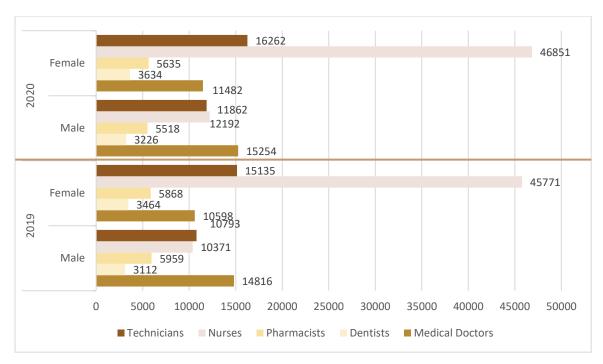


Figure 6 - Gender-wise Manpower chart

	2019		2020	
Category	Male	Female	Male	Female
Medical Doctors	14816	10598	15254	11482
Dentists	3112	3464	3226	3634
Pharmacists	5959	5868	5518	5635
Nurses	10371	45771	12192	46851
Technicians	10793	15135	11862	16262
Total	45051	80836	48052	83864

Table 3 - Gender-wise Manpower Summary

Indicator Id	1.05		
Unique Reference Id	ID_173		
Name	Health worker distribution by facility ownership		
Definition	Percentage of health workers employed by type of facility ownership.		
Numerator	Number of health workers, defined in headcounts, working in facilities owned by the given institutional sector		
Denominator	Total number of health workers, defined in headcounts		
Value	(2019)       (2020)         Public: 34.16       Public: 35.31         Private: 65.84       Private: 64.69		
Unit	Percent (%)		
Level	UAE		
Data Sources	Department of Health (DOH) Dubai Health Authority (DHA) Dubai Healthcare City (DHCC) Ministry of Health and Prevention (M Ministry of Presidential Affairs (MOP)		

Indicator Id	1.06			
Unique Reference Id	ID_174			
Name	Health worker distribution	on by facility type		
Definition	Percentage of health workers employed by facility type.			
Numerator	Number of health workers, defined in headcounts, working in a specific facility type			
Denominator	Total number of health workers, defined in headcounts			
Value	Hospitals Ambulatory Facilities Retailers Govt. Administration Others Ancillary Services Residential Care	(2019) 44.39 34.20 9.36 4.75 4.32 1.61 1.37	(2020)  44.82 34.10 9.75 3.20 4.61 1.69 1.82	
Unit	Percent (%)			
Level	UAE			
Data Sources	Department of Health (DOH) Dubai Health Authority (DHA) Dubai Healthcare City (DHCC) Ministry of Health and Prevention (MOHAP) Ministry of Presidential Affairs (MOPA)			

#### 12.3 Auxiliary Information

#### 12.3.1 Covid-19 Impact on Health Workers (2020)

Any report on healthcare statistics in the year 2020 would be incomplete without the mention of the infamous and devastating COVID-19 pandemic which remains very much rampant and active during the time of the publishing of this report. We wish to highlight few key impacts of the COVID-19 on the health workforce of UAE.

Multiple holistic initiatives were undertaken by UAE Government to combat the COVID-19 Pandemic

Special attention was placed towards the support, recognition and safety of Frontline Health Workers

Additional Health Workforce were specially recruited in 2020 for support & mitigation

This ensured Health Workforce adequacy to successfully respond to all COVID-19 challenges.



Figure 7 - UAE 2020 Health Workforce Covid-19 Impact

#### 12.4 Module Summary

#### 12.4.1 Active Health Workforce Stock – Key Facts

- **UAE Health Worker Density**: **132(2019)** and **142.11 (2020)** is well above the WHO specified minimum threshold of 44.5.
- Gender Distribution: >60% of health workforce is Female working across Nursing
   Specialty.
- **Sector Distribution**: >60% of health workforce work in **Private** Healthcare Sector.
- Facility Distribution: >40% of health workforce stationed in Hospital facilities.
- Age Distribution: >40% of health workforce belonging to age group 25-34 years.

Table 4 - Module Summary - Active Health Workforce Stock

#### 13. CHAPTER 5: MODULE 2 – EDUCATION & TRAINING

Overview: This module addresses capacity, quality and gender equality in health workforce education and training along with graduation success rate. The benefits of data acquired in this module includes below key areas:

- Enables planning and monitoring for policies related to:
  - Student Selection
  - Admissions
  - Enrolments
  - Teaching staff
- Creates pool of qualified health workers based on successful graduation

**Kindly Note** - We have not received data for majority of the indicators of this module. Details are present in section: <u>24.2.2 Module 2 – Education & Training</u>

#### 13.1 Key Areas

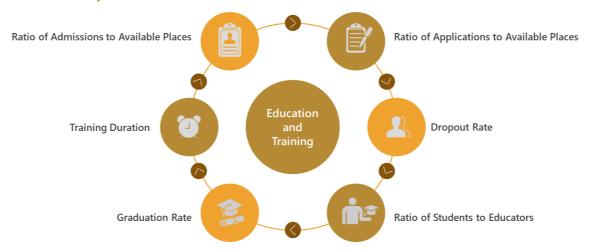


Figure 8 - Module 2 Key Areas

#### 13.2 Indicator Data

Indicator Id	2.01			
Unique Reference Id	ID_178			
Name	Master list of accredited health workforce education and training institutions			
Possible Values	Yes/No/Partly			
Definition	Existence of a master list of accredited health workforce education and training institutions that is up to date and available in the public domain.			
Value	Yes (2019) Yes (2020)			
Level	UAE			
Comments	List of MOE licensed higher health universities present in below table.			
Data Source	Ministry of Education (MOE)			
Related Facts	<ul> <li>There is a National Admissions &amp; Placement Office (NAPO) system which is a student application/registration platform for Emiratis (UAE Locals) to institutions of higher education in the UAE.</li> <li>Expatriate students residing in the UAE and/or international students have to approach each individual higher education institute for registration terms and conditions.</li> </ul>			

LICENSED HIGHER HEALTH UNIVERSITIES			
AJMAN UNIVERSITY	MOHAMMED BIN RASHID UNIVERSITY OF MEDICINE AND HEALTH SCIENCES		
AL AIN UNIVERSITY	RAS AL KHAIMAH MEDICAL AND HEALTH SCIENCES UNIVERSITY		
CITY UNIVERSITY COLLEGE OF AJMAN	UNIVERSITY OF SHARJAH		
DUBAI MEDICAL COLLEGE FOR GIRLS	UNIVERSITY OF WOLLONGONG IN DUBAI		
DUBAI PHARMACY COLLEGE FOR GIRLS	UNITED ARAB EMIRATES UNIVERSITY		
EUROPEAN UNIVERSITY COLLEGE	HIGHER COLLEGE OF TECHNOLOGY		
FATIMA COLLEGE OF HEALTH SCIENCES	UNIVERSITY OF SCIENCE AND TECHNOLOGY OF FUJAIRAH		
GULF MEDICAL UNIVERSITY	KHALIFA UNIVERSITY		

Indicator Id	2.02		
Unique Reference Id	ID_179		
Name	Duration of education and training		
Definition	Duration of health workforce education and training is the number of years required to complete a full curriculum for each health workforce education and training programme.		
Value	Present in below table for 2019 and 2020		
Unit	Years		
Level	UAE		
Data Source	Ministry of Education (MOE)		
Related Facts	<ul> <li>In UAE, Academic period for higher education starts in September and ends in June of a particular year.</li> <li>There are total 4 Academic Calendar periods in UAE:</li></ul>		

Category	Diploma (years)	Bachelors (years)	Masters (years)	Doctorate (years)
<b>General Practitioners</b>	NA	5	NA	NA
Specialist Practitioners	NA	NA	2	3
Dentist	NA	5	3	NA
Pharmacist	2	4	2	NA
Nursing Professional	NA	4	1.5	NA

Table 5 - Higher Education Course Training Duration

#### 13.3 Auxiliary Information

#### 13.3.1 Education and Training - Data (2019)

#### EDUCATION INPUTS

- **7397** Applications made in the MOE licensed higher health education and training institutions.
- **5464** Admissions made in the MOE licensed higher health education and training institutions.
- **9560** Enrolments made in the MOE licensed higher health education and training institutions
- 775 Educators in the MOE licensed higher health education and training institutions

#### EDUCATION OUTPUTS

- 1708 Graduates from MOE licensed higher health education and training institutions.
- 518 Dropouts from MOE licensed higher health education and training institutions.

#### 13.3.2 Education and Training – Data (2020)

#### INPUTS

- **11075** Applications made in the MOE licensed higher health education and training institutions.
- **6333** Admissions made in the MOE licensed higher health education and training institutions.
- **11485** Enrolments made in the MOE licensed higher health education and training institutions
- **946** Educators in the MOE licensed higher health education and training institutions

#### EDUCATION OUTPUTS

- **1690** Graduates from MOE licensed higher health education and training institutions.
- **637** Dropouts from MOE licensed higher health education and training institutions
- **Note –** 1. Applications , Admissions , Dropouts and Educators data applicable across all Health Sciences courses
  - 2. Enrolments and Graduates data limited to Health Sciences General Practitioner, Specialist Practitioner, Nursing, Dentist and Pharmacist.

### 13.4 Module Summary

### 13.4.1 Education & Training – Key Facts

- **Enrollments :** Around **10,000 students** across Medical Doctor, Nursing, Dentistry and Pharmacy specialties.
- Female Performance: >80% of successful enrolments and graduates in Higher Health Sciences courses, out of which >30% graduates from Pharmacy specialty.
- Sector Distribution: >90% of Students have graduated from Private Higher Health
   Education Institutions.
- Higher Education Success: Lesser number of Dropouts in comparison to successful Graduates data.
- Master List: Available of accredited Higher Health Education Institutions licensed by Ministry of Education (MOE).
- Training Duration: Well defined and regulated at Diploma, Bachelors, Masters and Doctorate levels as applicable.

**Table 6 - Module Summary - Education and Training** 

### 14. CHAPTER 6: MODULE 3 - EDUCATION & TRAINING

### **REGULATION AND ACCREDITATION**

Overview: This module chiefly focuses on the regulation and accreditation standards for education and training institutes and their programmes and the incorporation of social aspects and inter-professional education in those standards. The benefits of data acquired in this module includes below key areas:

- Solidifies accreditation process of education institutes
- Aids in Inter-sectoral health workforce agenda creation
- Validates national education plan alignment with national health plan
- Assesses skills taught to population needs
- Enhances quality and relevance of education and training

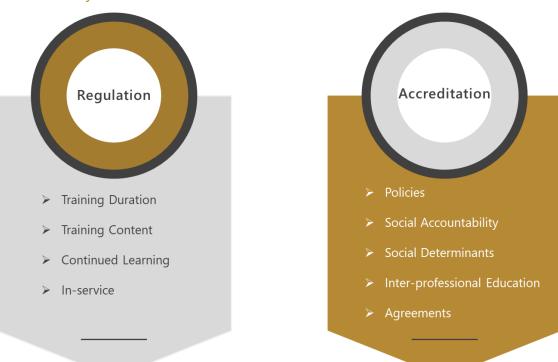


Figure 9 - Module 3 Key Areas

Indicator Id	3.01		
Unique Reference Id	ID_185		
Name	Existence of national and/or subnational standard on the durate of health workforce education and training	ion and c	ontent
Possible Values	Yes/No/Partly		
	The following questions help determine the existence of nation subnational standard on the duration and content of health we education and training		
	Supporting Question	2	wer (2020)
Definition	Are entry requirements to health workforce education and training programmes established concerning age, previous studies, previously acquired competence by study and past professional experience?	Yes	Yes
	Are the total number of hours to be spent on health workforce education and training established?	Yes	Yes
	Is there a list of knowledge, skills and competencies to be acquired during health workforce education and training?	Yes	Yes
Value	Yes (2019) Yes (2020)		
Level	UAE		
Data Source	Commission for Academic Accreditation (CAA)		

Indicator Id	3.02		
Unique Reference Id	ID_186		
Name	Existence of national and/or subnational mechanisms for accred workforce education and training institutions and their program		health
Possible Values	Yes/No/Partly		
	The following questions help determine the existence of nations subnational mechanisms for accreditation of health workforce e training institutions and their programmes	ducation a	
	Supporting Question	Answ (2019) (	
	Have national and/or subnational mechanisms for accreditation of health workforce education and training institutions and their programmes been established?	Yes	Yes
Definition	Are national and/or subnational mechanisms for accreditation of health workforce education and training institutions and their programmes compulsory?	Yes	Yes
	Are there national and/or subnational mechanisms for accreditation of health workforce education and training institutions and their programmes that are not compulsory?	No	No
	If established, do national and/or subnational mechanisms for accreditation of health workforce education and training institutions and their programmes take into account national education plans for the health workforce?	Yes	Yes
Value	Partly (2019) Partly (2020)		
Level	UAE		
Comments	Registration and accreditations procedure is established for free universities however the implementation is not complete yet.	e-zones ba	ised
Recommendation	23.2.1 Recommendation for Accreditation of non-compulsory education of institutions	and training	!
Data Source	Commission for Academic Accreditation (CAA)		

Indicator Id	3.03		
Unique Reference Id	ID_187		
Name	Existence of national and/or subnational standards for social acaccreditation mechanisms	countabi	lity in
Possible Values	Yes/No/Partly		
	The following questions help determine the existence of nation subnational standards for social accountability in accreditation		
Definition	Supporting Question	2	swer (2020)
20	Is social accountability included or reflected within national and/or subnational standards	Yes	Yes
	Is there an involvement of civil society, other social stakeholders and communities in accreditation mechanisms?	Yes	Yes
Value	Yes (2019) Yes (2020)		
Level	UAE		
Data Source	Commission for Academic Accreditation (CAA)		

Indicator Id	3.04		
Unique Reference Id	ID_188		
Name	National and/or subnational standards for social accountability in accreditation mechanisms are effectively implemented		
Possible Values	Yes/No/Partly		
	The following questions help determine the effective implem National and/or subnational standards for social accountabil mechanisms		
	Supporting Question	Ansv (2019)	wer (2020)
Definition	Do national and/or subnational mechanisms for accreditation of health workforce education and training institutions and their programmes require compulsory reporting on implementation of national or subnational standards on social accountability?	Yes	Yes
	Do the communities served by the health workforce education an training institutions participate in the decision-making of these institutions?	d <b>Yes</b>	Yes
	Do students learn and train in the communities that the health workforce education and training institution serves (community placements)?	Yes	Yes
	Do health workforce education and training institutions measure their impact on the health system and populations they serve?	Yes	Yes
Value	Yes (2019) Yes (2020)		
Level	UAE		
Data Source	Commission for Academic Accreditation (CAA)		

Indicator Id	3.05			
Unique Reference Id	ID_189			
Name	Existence of national and/or su of health in accreditation mech	bnational standards for the social	al determii	nants
Possible Values	Yes/No/Partly			
	5 1	etermine the existence of nation social determinants of health in a		on
	Supporting Question		Ansv (2019)	
Definition	Are the social determinants of h national and/or subnational star	ealth included or reflected within ndards?	Yes	Yes
	Do health workforce education social determinants of health in	and training institutions measure the populations they serve?	Yes	Yes
	Do health workforce education curricula according to social det communities?		Yes	Yes
Value	Yes (2019)	Yes (2020)		
Level	UAE			
Data Source	Commission for Academic Acc	reditation (CAA)		

Indicator Id	3.06
Unique Reference Id	ID_190
Name	Existence of national and/or subnational standards for interprofessional education in accreditation mechanisms
Possible Values	Yes/No/Partly
	The following questions help determine the existence of national and/or subnational standards for interprofessional education in accreditation mechanisms
Definition	Supporting Question Answer (2019) (2020)
	Is interprofessional education included or reflected within national <b>Partly</b> and/or subnational standards?
Value	Partly (2019) Partly (2020)
Level	UAE
Comment	Interprofessional educational aspect for accreditation standard is encouraged but not mandatory.
Recommendation	23.2.2 Recommendation for implementation of accreditation standards for IPE
Data Source	Commission for Academic Accreditation (CAA)

Indicator Id	3.07		
Unique Reference Id	ID_191		
Name	Existence of cooperation between health workforce education a institutions and regulatory bodies to agree on accreditation sta		ng
Possible Values	Yes/No/Partly		
	The following questions help determine the existence of cooper health workforce education and training institutions and regular agree on accreditation standards		
	Supporting Question	Ans (2019)	
Definition	Is there a coordinating mechanism or body in place for this task?	Yes	Yes
	Are various stakeholders at national and institutional level involved in the coordination process?	Yes	Yes
	Are there institutional mechanisms in place to coordinate accreditation systems, including negotiations with relevant ministries, government agencies and stakeholders?	Yes	Yes
Value	Yes (2019) Yes (2020)		
Level	UAE		
Data Source	Commission for Academic Accreditation (CAA)		

Indicator Id	3.08		
Unique Reference Id	ID_192		
Name	Existence of national systems for continuing professional devel	opment	
Possible Values	Yes/No/Partly		
	The following questions help determine the existence of nation continuing professional development	al system	ns for
	Supporting Question		wer (2020)
Definition	Are there existing national and/or subnational systems for continuing professional development (CPD)?	Yes	Yes
	If national and/or subnational systems for CPD exist, are they compulsory	Yes	Yes
	If compulsory, are they linked to relicensure?	Yes	Yes
	For occupations that have a national and/or subnational system for CPD, is it integrated into national education plans for the health workforce, for that occupation?	No	No
Value	Partly (2019) Partly (2020)		
Level	UAE		
Recommendation	23.2.3 Recommendation for integration of CPD into National Education	<u>Plan</u>	
Data Sources	Commission for Academic Accreditation (CAA) Ministry of Health and Prevention (MOHAP) – Training & Deve	opment (	Centre

Indicator Id	3.09		
Unique Reference Id	ID_193		
Name	Existence of in-service training as an element of national educat the health workforce	ion plan	s for
Possible Values	Yes/No/Partly		
	The following questions help determine the existence of in-serv an element of national education plans for the health workforce		ng as
	Supporting Question	Ans (2019)	wer (2020)
Definition	Is in-service training integrated into larger national education-wide sector policies, strategies and plans?	Yes	Yes
	Does in-service training consider and take into account national policies, strategies and plans for transforming professional, technical and vocational education and training?	Yes	Yes
	Does in-service training consider and take into account national policies, strategies and plans for adult learning and higher education?	Yes	Yes
Value	Yes (2019) Yes (2020)		
Level	UAE		
Data Source	Commission for Academic Accreditation (CAA)		

### 14.3 Module Summary

### 14.3.1 Education and Training - Regulation and Accreditation - Key Facts (2019,2020)

- National Standards: Available for entry criteria, hours spent and knowledge outcomes are well defined for Health Education Institutions.
- Accreditation standards: Available at national level along with mechanisms for quality control of Health Education Institutes and their programmes with below salient features
  - Defined based on multi-stakeholder and inter-sectoral agreement.
  - Holistic in nature because of inclusion of social accountability and determinants of health.
  - > Attuned towards life-long learning due to CPD and Inter-professional education.
- Recommendations : Provided for below areas;
  - Accreditation of Free-zones based universities has been established but yet to be implemented.
  - ▶ IPE is encouraged however not mandatory in the accreditation system.
  - Continuing Professional Development standards are present however not in line with national education plan for health workforce.

Table 7 - Module Summary - Education and Training Regulation and Accreditation

### 15. CHAPTER 7: MODULE 4 – EDUCATION FINANCES

Overview: This module has data which quantifies public/private expenditure towards health workforce education and training across higher education, continued learning and specialist education. The benefits of data acquired in this module includes below key areas:

- Provides details on health workforce development costs
- Distribution of budget in education, skills and job creation
- Ascertains sustainable financing for continued education and International Health Regulations (IHR) core competencies

**Kindly Note** - We have not received data for all the indicators of this module. Details are present in section: <u>24.2.3 Module 4 – Education Finances</u>

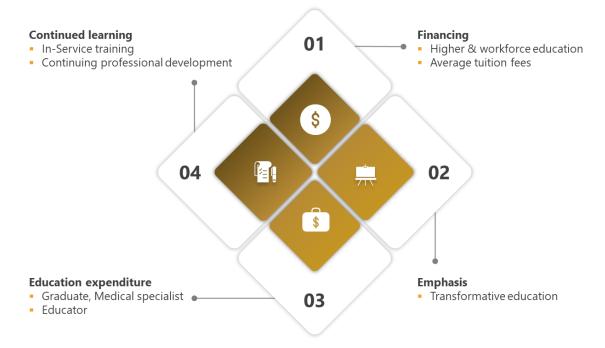


Figure 10 - Module 4 Key Areas

Indicator Id	4.01
Unique Reference Id	ID_194
Name	Total expenditure on higher education
Definition	Total expenditure on higher education, by public and private sources.
Value	10,170,878,477.65 (2019) 8,744,672,232.00 (2020)
Unit	AED per year
Level	UAE
Data Source	Ministry of Education (MOE)

Indicator Id	4.08	
Unique Reference Id	ID_201	
Name	Total expenditure on in-service training and continuing professional development	
Definition	Total expenditure on in-service training and continuing professional development.	
Value	25,696,495.75 (2019) 21,541,950 (2020)	
Value Unit	25,696,495.75 (2019)	

### 15.3 Module Summary

### 15.3.1 Education Finances - Key Facts

- Higher Education Expenditure: Heavy investment of around 10 billion (2019) and 8 billion (2020) respectively by UAE Government.
- These investments facilitate provision of quality education services and enhance a knowledge-based economy.
- Health Workforce Training Expenditures: Heavy Investments of around 26 million (2019) and 22 million (2020) made across MOHAP, MOPA and DHA entities in In-Service Training and Continuing Professional Development.
- These investments ensure that health workers have continuous skill upgradation leading ultimately to better confidence, output and career satisfaction of these workers.

**Table 8 - Module Summary - Education Finances** 

# 16. CHAPTER 8: MODULE 5 – HEALTH LABOUR MARKET FLOWS

Overview: This module provides distribution of labour market into entries, voluntary & involuntary exits and imbalances. The defined indicators relate to the GSHRH target on the reduction of access constraints to health services, through the creation, filling and sustenance of jobs in the health and social care sectors. The benefits of data acquired in this module includes below key areas:

- Improved understanding of labour market flows
- Effective recruitment and retention policies to ensure smooth functioning of health sector workforce
- Highlights dependency on foreign workers
- Showcases movement of successful graduates into the health labour market

**Kindly Note** - We have not received data for all the indicators of this module. Details are present in section: <u>24.2.4 Module 5 – Health Labour Market Flows</u>

# Healthcare Graduates Domestic workers Healthcare Labour Market Foreign workers Healthcare Labour Market Inflow Healthcare Labour Market Outflow

Figure 11 - Module 5 Key Areas

Indicator Id	5.06
Unique Reference Id	ID_207
Name	Unemployment rate
Definition	Unemployment rate as defined by national employment standard includes persons in unemployment are those of legal working age who are not currently employed, but who have actively sought employment and are available to take up a job opportunity.
Numerator	Number of trained health workers currently unemployed
Denominator	Total number of health workers in the labour force and unemployed health workers
Value	4.9 (2019) Not Reported (2020)
Unit	Percent (%)
Level	UAE
Data Source	Federal Competitiveness and Statistics Centre (FCSC)

### 16.3 Auxiliary Information

### 16.3.1 Healthcare Private Sector Job Vacancies – Data

Source of below data is the **Tawteen System** of MOHRE which contains all Job Vacancies in the UAE for private sector.

- 2019 1516 Total vacancies in Healthcare Private Sector in UAE.
- 2020 479 Total vacancies in Healthcare Private Sector in UAE.

Cotomore	Private Health Se	ctor – Vacancies
Category	2019	2020
<b>Medical Doctors</b>	655	250
Dentists	37	1
Pharmacists	54	10
Nurses	409	14
Technicians	238	139
Total	1393	414

**Table 9 - Private Sector Vacancies** 

### 16.4 Module Summary

### 16.4.1 Health Labour Market Flows - Key Facts

- Unemployment Rate: Low value of 4.9 (2019) thus indicating a satisfactory labour
  market situation wherein available job positions by Employers (Supply) met the skills and
  expectations of the workforce (Demand).
- Highest Unemployment Rate: For Dentists 17.49% in 2019.
- Lowest Unemployment Rate : For Medical Doctors 2.60% in 2019.
- Vacancies: Available in 2019 at 1393 and 2020 at 414.

Table 10 - Module Summary - Health Labour Market Flows

### 17. CHAPTER 9: MODULE 6 – EMPLOYMENT

### CHARACTERISTICS AND WORKING CONDITIONS

Overview: This module highlights regulations affecting working conditions and employment practices. It can facilitate comprehensive labour market assessment in conjunction with Module 5.

This module also focusses on self-employed and part time employee characteristics. The benefits of data acquired in this module includes below key areas:

- Progressive review of causal and descriptive labour market analyses
- Policies promoting work-life balance
- Provides inputs towards respectful working conditions
- Stresses upon health provider and facility safety based on prevention measures for health care worker and system attacks

**Kindly Note** - We have not received data for few indicators of this module. Details are present in section: <u>24.2.5 Module 6 – Employment Characteristics and Working Conditions</u>

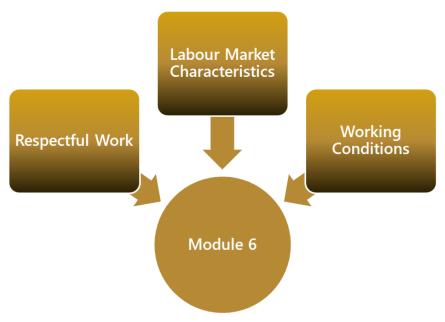


Figure 12 - Module 6 Key Areas

Indicator Id	6.01
Unique Reference Id	ID_209
Name	Number of standard working hours per week as per national law/standards
Definition	Number of standard working hours per week as per national law/standards.
Value	48 (2019) 48 (2020)
Unit	Hours per 6 days
Comments	For Government Health Ministries, the standard work hours are 35 hours per 5 days.
Level	UAE
Data Sources	Ministry of Health and Prevention (MOHAP) Ministry of Human Resources & Emiratisation (MOHRE)

Indicator Id	6.03		
Unique Reference Id	ID_211		
Name	Existence of national/subnational policies/laws regulating work conditions	ing hours	and
Possible Values	Yes/No/Partly		
	The following questions help determine the existence of nation policies/laws regulating working hours and conditions	al/subna	tional
	Supporting Question		wer (2020)
	Has the government and its competent authorities regulated the maximum number of working days allowed per week?	Yes	Yes
Definition	Has the government and its competent authorities regulated the premium for night work, for work on a weekly rest day, for overtime work (as a percentage of hourly pay)?	Yes	Yes
	Has the government and its competent authorities regulated whether non-pregnant and non-nursing women can work the same night hours as men?	Yes	Yes
	Has the government and its competent authorities regulated whether there are restrictions on night work, overtime or holiday work?	Yes	Yes
	Has the government and its competent authorities regulated the average paid annual leave for workers with 1, 5 and 10 years of tenure?	Yes	Yes
	Has the government and its competent authorities regulated whether regulations, laws or policies differ according to employment status?	Yes	Yes
Value	Yes (2019) Yes (2020)		
Level	UAE		
Data Sources	Dubai Health Authority (DHA) Federal Authority for Government Human Resources (FAHR) Ministry of Human Resources & Emiratisation (MOHRE)		

Indicator Id	6.04
Unique Reference Id	ID_212
Name	Existence of national/subnational policies/laws regulating minimum wage
Possible Values	Yes/No/Partly
Definition	This indicator is measured by the following capability question: Are health workers eligible to receive a minimal wage according to national/subnational laws?
Value	Partly (2019) Partly (2020)
Comments	Policy for Minimum Wage;  Public Sector - Present Private Sector - Not Present
Level	UAE
Recommendation	23.2.4 Recommendation for Regulation on Minimum Wage
Data Sources	Dubai Health Authority (DHA) Federal Authority for Government Human Resources (FAHR) Ministry of Human Resources & Emiratisation (MOHRE) Abu Dhabi Health Services (SEHA)

Indicator Id	6.05		
Unique Reference Id	ID_213		
Name	Existence of national/subnational policies/laws regulating socia	al protect	ion
Possible Values	Yes/No/Partly		
	The following questions help determine the existence of nation policies/laws regulating social protection	nal/subna	itional
	Supporting Question		wer (2020)
	Is there a national policy or programme regarding maternity leave or pregnancy leave?	Yes	Yes
Definition	Is there a national policy or programme regarding parental leave?	Yes	Yes
	Is there a national policy or programme regarding childcare support?	Partly	Partly
	Is there a national policy or programme regarding leave entitlements to care for sick family members?	Partly	Partly
	Is there a national policy or programme regarding leave entitlements for in-service training and continuing professional development?	Yes	Yes
Value	Partly (2019) Partly (2020)		
Comments	Policy for childcare support, leave for care of sick family memb in-service training and CPD:  Public Sector - Present  Private Sector - Not Present	ers and l	eave for
Lovel			
Level	UAE		
Recommendation	23.2.5 Recommendation for Regulation on Social Protection		
Data Sources	Abu Dhabi Health Services (SEHA) Dubai Health Authority (DHA) Federal Authority for Government Human Resources (FAHR) Ministry of Human Resources & Emiratisation (MOHRE) Mubadala		

Indicator Id	6.06
Unique Reference Id	ID_214
Name	Health worker status in employment
Definition	Percentage of health workers who are self-employed,
Numerator	Number of health workers who are self-employed
Denominator	Total number of health workers
Value	0.75 (2019) 0.78 (2020)
Unit	Percent (%)
Level	UAE
Data Source	Ministry of Human Resources & Emiratisation (MOHRE)

6-1	Self Em	ployed
Category	2019	2020
<b>Medical Doctors</b>	388	413
Dentists	161	177
Pharmacists	190	196
Nurses	67	61
Technicians	126	136
Total	932	983

Table 11 - Self Employed Workforce

Indicator Id	6.07		
Unique Reference Id	ID_215		
Name	Existence of national/subnational policies/laws regulating dual	practice	
Possible Values	Yes/No/Partly		
	The following questions help determine the existence of nation policies/laws regulating dual practice	nal/subna	ntional
	Supporting Question		wer (2020)
Definition	Is there a national policy or programme regarding health workers working in a public service provision role and a role external to public services, i.e. in a completely separate private environment?	Partly	Partly
Definition	Is there a national policy or programme regarding health workers working in a public service provision role and a parallel role, i.e. in a private ward or clinic physically associated with a public facility but run as a separate business?	Partly	Partly
	Is there a national policy or programme regarding health workers working in a public service provision role and another role within the public service, i.e. where private services are offered inside a public facility but outside public service operating hours or space?	Partly	Partly
Value	Partly (2019) Partly (2020)		
Comments	<ul><li>Public Sector - Partly Present</li><li>Private Sector - Not Present</li></ul>		
Level	UAE		
Recommendation	23.2.6 Recommendation for Regulation on Dual Practise		
Data Sources	Abu Dhabi Health Services (SEHA) Dubai Health Authority (DHA) Federal Authority for Government Human Resources (FAHR) Ministry of Human Resources & Emiratisation (MOHRE) Mubadala		

Indicator Id	6.09		
Unique Reference Id	ID_217		
Name	Measures to prevent attacks on health workers		
Possible Values	Yes/No/Partly		
	This indicator is measured by capability questions on governme to prevent incidents where staff are abused, threatened or assau circumstances related to their work, including commuting to an involving an explicit or implicit challenge to their safety, well-be health.  Supporting Question	ılted in d from w	ork,
	on provide a second control of the second co	(2019)	
Definition	Has the government and its competent authorities made the reduction/elimination of workplace violence in the health sector an essential part of national/regional/local policies and plans on occupational health and safety, human rights protection, economic sustainability, enterprise development and gender equality?	Yes	Yes
	Has the government and its competent authorities promoted the participation of all parties concerned with such policies and plans?	Yes	Yes
	Has the government and its competent authorities revised labour laws and other legislation and introduced special legislation where necessary, and ensured the enforcement of such legislation?	Yes	Yes
	Has the government and its competent authorities encouraged the inclusion of provisions to reduce and eliminate workplace violence in national, sectoral and workplace/enterprise agreements?	Yes	Yes
	Has the government and its competent authorities requested the collection of information and statistical data on the spread, causes and consequences of workplace violence?	Yes	Yes
Value	Yes (2019) Yes (2020)		
Level	UAE		
Data Sources	Abu Dhabi Health Services (SEHA) Dubai Health Authority (DHA) Federal Authority for Government Human Resources (FAHR) Ministry of Human Resources & Emiratisation (MOHRE) Mubadala		

### 17.3 Module Summary

### 17.3.1 Employment Characteristics & Working Conditions - Key Facts

- Standard Work Hours: 48 Hours per (6 day) week is well defined and regulated.
- Regulations: Well defined and gender-neutral existing in UAE for below areas
  - Working hours in inclusive of Night shifts, Overtime and Holiday work.
    [Public and Private Sectors]
  - Social protection in terms of leaves due to maternity, childcare, sick family members and training (In-Service and CPD). [Public Sector, Private Sector Partly]
  - Minimum Wage and Dual Practise. [Public Sector Only]
  - Health Workforce Safety Protection and Elimination of Violence.
     [Public and Private Sectors]
- **Self-Employed**: Negligible percentage of health workforce present in **private** sector.
- Part-Time: Well defined work permit process set by MOHRE.
- Recommendations: Provided for private sector scope inclusion for Social Protection, Minimum Wage and Dual practice aspects.

Table 12 - Module Summary - Employment Characteristics and Working Conditions

### 18. CHAPTER 10: MODULE 7 - HEALTH WORKFORCE

### **SPENDING & REMUNERATION**

Overview: This module focuses on public/private expenditure on health workforce and definition of regulation and policies towards worker compensation. In conjunction with module 4 the cumulative data provides a summary of the financial environment of health workforce. The benefits of data acquired in this module includes below key areas:

- Emphasis on monitoring Gender Pay Gap
- Economic analysis on flow of funds in health workforce
- Crucial information for budget allocation with government entities

**Kindly Note** - We have not received data for few indicators of this module. Details are present in section: <u>24.2.6 Module 7 – Health Workforce Expenditure</u>

# SOURCE Public Private Development assistance For health workforce EXPENDITURE For health workforce

Figure 13 - Module 7 Key Areas

Indicator Id	7.06	
Unique Reference Id	ID_224	
Name	Existence of national/subnational policies or standards on public sector wage ceilings	
Possible Values	Yes/No	
Definition	Existence of national/subnational policies or standards on public sector wage ceilings. Such policies would generally be applicable not only to the health sector, but to the whole public sector.	
Value	Yes (2019) Yes (2020)	
Level	UAE Public Sector	
Data Source	Ministry of Health and Prevention (MOHAP)	

### 18.3 Module Summary

### 18.3.1 Health Workforce Expenditure and Remuneration – Key Facts

- Expenditure: Heavy investments made by UAE Public Health Sector (Partially) towards the National Health Workforce.
- **Remuneration**: Fair and Commensurate **Salaries** earned by health workers basis performance, experience and job requirements.
- Equal Pay: Negligible gender wage disparity is present across UAE public and private sectors.
- Wage Ceiling: Existence of public sector wage ceiling for controlling maximum salary values that can be earned by health employees however exceptions are made for special expert contracts.

Table 21 – Module Summary – Health workforce spending and remuneration

# 19. CHAPTER 11: MODULE 8 - SKILL-MIX COMPOSITION FOR MODELS OF CARE

Overview: This module contains indicators which distribute the structure of health workforce by sector facility and specialized skill set. Data obtained from this module helps ascertains human resource capacity for International Health Regulation (IHR) and Field Epidemiology programs. The benefits of data acquired in this module includes below key areas:

- Matching labour supply with health care needs of population
- Skill-mix to case-mix alignment for patient centered care
- Compliance with International Health Regulations (IHR)

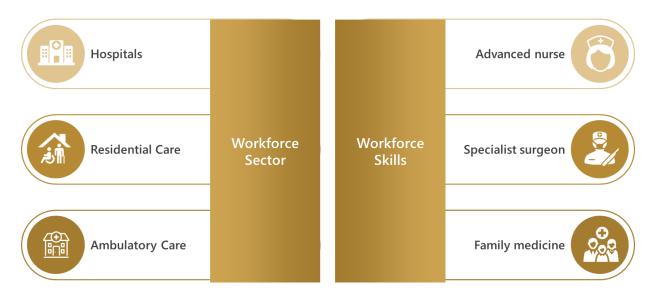


Figure 14 - Module 8 Key Area

Indicator Id	8.01
Unique Reference Id	ID_226
Name	Percentage of health workforce working in hospitals
Definition	Percentage of health workers working in hospitals among all health workers. Hospitals are defined as all types of hospitals, following the International Classification for Health Accounts 2011 (including General hospitals, Mental health hospitals, and Other specialized hospitals).
Numerator	Total number of health workers working in hospitals
Denominator	Total number of health workers
Value	44.39 (2019) 44.82 (2020)
Unit	Percent (%)
Level	UAE
Data Sources	Department of Health (DOH) Dubai Health Authority (DHA) Dubai Healthcare City (DHCC) Ministry of Health and Prevention (MOHAP) Ministry of Presidential Affairs (MOPA)

Indicator Id	8.02
Unique Reference Id	ID_227
Name	Percentage of health workforce working in residential long-term care facilities
Definition	Percentage of health workers, excluding social care workers, working in residential long-term care among all health workers. A residential long-term care facility is any type of nursing and residential care facility defined in the HP2.1 and HP2.9 categories of the International Classification for Health Accounts 2011.
Numerator	Total number of health workers working in residential long-term care facilities
Denominator	Total number of health workers
Value	1.37 (2019) 1.82 (2020)
Unit	Percent (%)
Level	UAE
Data Sources	Department of Health (DOH) Dubai Health Authority (DHA) Dubai Healthcare City (DHCC) Ministry of Health and Prevention (MOHAP) Ministry of Presidential Affairs (MOPA)

Indicator Id	8.03		
Unique Reference Id	ID_228		
Name	Percentage of health workforce working in ambulatory health care (primary health care level facilities)		
Definition	Percentage of health workforce working in ambulatory health care presumed to be primary health care level facilities. Ambulatory care provision refers to individuals and organizations that deliver personal healthcare services on an outpatient basis. This includes diagnosis, observation, consultation, treatment, intervention, rehabilitation services, and advanced medical technology and procedures even when provided outside of hospitals.		
Numerator	Total number of health workers working in ambulatory health care presumed to be primary health care level facilities		
Denominator	Total number of health workers		
Value	34.20 (2019) 34.10 (2020)		
Unit	Percent (%)		
Level	UAE		
Data Sources	Department of Health (DOH) Dubai Health Authority (DHA) Dubai Healthcare City (DHCC) Ministry of Health and Prevention (MOHAP) Ministry of Presidential Affairs (MOPA)		

Indicator Id	8.04		
Unique Reference Id	ID_229		
Name	Density of specialist surgical workers per 100 000 population		
Definition	Density of specialist surgical workers, classified in ISCO-08 with code 2212, per 100 000 population. Specialist surgical workers are surgeons, obstetricians and anesthesiologists		
Numerator	Total number of specialist surgical workers		
Denominator	Total population		
Value	70.43 (2019) 68.90 (2020)		
Unit	Per 100 000 population		
Level	UAE		
Data Sources	Department of Health (DOH) Dubai Health Authority (DHA) Dubai Healthcare City (DHCC) Ministry of Health and Prevention (MOHAP) Ministry of Presidential Affairs (MOPA)		

Indicator Id	8.06			
Unique Reference Id	ID_231			
Name	Existence of advanced nursing roles			
Possible Values	Yes/No/Partly			
	The following questions help determine the existence of advanced nursing roles			
	Supporting Question	Ans (2019)	wer (2020)	
	Is there a commonly accepted definition of 'nurse practitioner'?	Yes	Yes	
Definition	Is there another commonly accepted definition of other types of nurses working in advanced roles?	Yes	Yes	
	Are there formal requirements to become a nurse practitioner or other type of advanced practice nurse in terms of specified training, qualifications, experience, certification/registration, etc.?	Yes	Yes	
	Are there ad-hoc/local methods for nurses being trained "on the job" to acquire specific skills that could lead to their employment in advanced roles?	Yes	Yes	
Value	Yes (2019) Yes (2020)			
Level	UAE			
Data Source	Ministry of Health and Prevention (MOHAP)			
Related Facts	<ul> <li>Specialty Nurse         Qualification: Registered Nurse and Post graduate certificate in one of nursing specialties with minimum one-year time course duration Experience: Minimum of one-year experience post qualification in the related specialty field     </li> <li>Nurse Practitioner         Qualification: Fulfill the requirements of Registered Nurse and Completion of a Clinical Master/ Doctoral degree in nursing (Or equivalent qualification) in below areas;</li></ul>			

### Trainings

Below trainings are available for clinical nurses to acquire specific skills that could lead to their next level employment role like Charge Nurse, Unit Manager, Nurse Manager, Nursing Supervisor, Clinical Resource Nurse etc.

- ♣ Continuous Professional Development Programme
- Continuous Education
- Preceptorship Programme
- Peer Validator Programme
- Upskilling Programme
- ♣ New Nurse Graduate Programme
- Nurse Blogs

Indicator Id	8.07		
Unique Reference Id	ID_232		
Name	Availability of human resources to implement International Health Regulation core capacity requirements		
Possible Values	None/ Limited/ Developed/ Demonstrated/ Sustainable Capacity		
	This indicator is measured (or supported) by the following (capability) items:		
	Capability Item	Capability Value	
	No multidisciplinary human resource capacity available implement IHR core capacities	No capacity	
	Multidisciplinary human resource capacity (epidemiologists, veterinarians, clinicians and laboratory specialists or technicians) available at national level	Limited capacity	
Definition	Multidisciplinary human resource capacity available at national developed capacity and intermediate level	Developed capacity	
	Multidisciplinary human resource capacity available as required at relevant levels of public health system (e.g. epidemiologist at national and intermediate level and assistant epidemiologist (or short course trained epidemiologist) at local level available)	Demonstrated capacity	
	Capacity to send and receive multidisciplinary personnel within country (shifting resources) and internationally	Sustainable capacity	
Value	Sustainable capacity (2019) Sustain	nable capacity (2020)	
Level	UAE Public Sector		
Data Source	Ministry of Health and Prevention (MOHAP)		

Indicator Id	0.00		
indicator id	8.08		
Unique Reference Id	ID_233		
Name	Existence of an applied epidemiology training programme		
Possible Values	None/ Limited/ Developed/ Demonstrated/ Sustainable Capacity		
	This indicator is measured (or supported) by the follow	wing (capability) items:	
	Capability Item	Capability Value	
	No Field Epidemiology Training Programme (FETP) or applied epidemiology training programme established	No capacity	
	No FETP or applied epidemiology training programme is established within the country, but staff participate in a programme hosted in another country through an existing agreement (at basic, intermediate and/or advanced level	Limited capacity	
Definition	One level (basic, intermediate, advanced) of FETP or comparable applied epidemiology training programme in place in the country or in another country through an existing agreement	Developed capacity	
	Two levels (basic, intermediate and/or advanced) of FETP or comparable applied epidemiology training programme(s) in place in the country or in another country through an existing agreement	Demonstrated capacity	
	Three levels (basic, intermediate, advanced) of FETP or comparable applied epidemiology training programme(s) in place in the country or in another country through an existing agreement, with sustainable national funding	Sustainable capacity	
Value	Limited capacity (2019) Limited	capacity (2020)	
Level	UAE Public Sector		
Recommendation	23.2.7 Recommendation for capacity of Field Epidemiology Tro	aining Programmes	

Ministry of Health and Prevention (MOHAP)

**Data Source** 

#### 19.3 Module Summary

#### 19.3.1 Skill-mix composition for models of care – Key Facts

- **Facility Distribution : >40%** of healthcare professionals work in **Hospital** settings.
- High Density of Family Medicine and Specialist Surgical workers per 100 000 population.
- IHC Capacity: Sustainable Capacity of human resources available for reporting for International Health Regulations (IHR) core capacity requirements.
- **FETP Capacity**: **Limited Capacity** of **Field Epidemiology Training Programmes (FETP)** conducted by Ministry of Health (UAE) with internal stakeholders only.
- Advanced Nursing: Well defined existence, recognition, entry criteria, roles & responsibilities and advanced training opportunities of Advanced Nursing roles.
- **Recommendation**: provided for increasing capacity of **FETP** trainings.

Table 13 - Module Summary - Skill-mix composition for models of care

# 20. CHAPTER 12: MODULE 9 - GOVERNANCE AND HEALTH WORKFORCE POLICIES

Overview: This module focuses on governance and policies for effective management of health workforce planning. The governance indicators reveal a country's ability to able to coordinate an inter-sectoral health workforce agenda and possession of central HWF unit. The indicators on health workforce policies provide information on whether the country possesses health workforce planning process. The benefits of data acquired in this module includes below key areas:

- Demonstrates effective use and application of information collected from other modules
- Confirms alignment of national education plans with national health plans

#### 20.1 Key Areas



Figure 15 - Module 9 Key Areas

## 20.2 Indicator Data

Indicator Id	9.01		
Unique Reference Id	ID_234		
Name	Existence of institutional mechanisms or bodies to coordinate an intersectoral health workforce agenda		
Possible Values	Yes/No/Partly		
	The following questions help determine the existence of institution mechanisms or bodies to coordinate an inter-sectoral health wo		agenda
	Supporting Question	Ans (2019)	wer (2020)
	Is there a coordinating mechanism or body in place for this task?	Yes	Yes
Definition	Are various stakeholders (ministries, public, private, nongovernmental and, international bodies) involved in the coordination process?	Yes	Yes
	Has an agenda been formulated?	Yes	Yes
	Has the agenda been approved at interministerial level (ministries of Education, Finance, Public Service, Health)?	Yes	Yes
Value	Yes (2019) Yes (2020)		
Level	UAE Public Sector		
Data Source	Ministry of Health and Prevention (MOHAP) – Public Policies De	partmen	t

Indicator Id	9.02	
Unique Reference Id	ID_235	
Name	Existence of a health workforce unit in the Ministry of Health redeveloping and monitoring policies and plans on health workforce.	•
Possible Values	Yes/No/Partly	
	The following questions help determine the existence of a heal in the Ministry of Health responsible for developing and monitoring and plans on health workforce	
- C	Supporting Question	Answer (2019) (2020)
Definition	Are there functions to monitor health workforce policies and plans as part of the monitoring of health services development?	Yes Yes
	Are there institutional mechanisms in place to coordinate an intersectoral health workforce agenda, including negotiations and intersectoral relationships with relevant other line ministries, government agencies and stakeholders?	Yes Yes
Value	Yes (2019) Yes (2020)	
Level	UAE Public Sector	
Data Source	Ministry of Health and Prevention (MOHAP) – Public Policies De	epartment

Indicator Id	9.03		
Unique Reference Id	ID_236		
Name	Existence of mechanisms and models for health workforce planning		
Possible Values	Yes/No/Partly		
	The following questions help determine the existence of mecha models for health workforce planning	nisms ar	ıd
Definition	Supporting Question		swer (2020)
	Are clear and explicit health workforce planning objectives set up in the national health policy?	Yes	Yes
	Is there a coordinated communication and information flow among national-level intersectoral stakeholders?	Yes	Yes
	Is there a dedicated and established Human Resources for Health Planning Committee, a designated entity or a specific group at the national level responsible for the HWF?	Yes	Yes
	Is there a methodology established for HWF planning?	Yes	Yes
	Are complete data with full coverage of the population available in a sustainable manner to provide quantitative assessment required for HWF planning?	Yes	Yes
	Are policy actions based on the recommendations of the HWF Planning Committee implemented?	Yes	Yes
Value	Yes (2019) Yes (2020)		
Level	UAE Public Sector		
Data Source	Ministry of Health and Prevention (MOHAP) – Public Policies De	epartmer	nt

Indicator Id	9.04		
Unique Reference Id	ID_237		
Name	Existence of national education plans for the health workforce, aligned with the national health plan and the national health workforce strategy/plan		
Possible Values	Yes/No/Partly		
	The following questions help determine the existence of national plans for the health workforce, aligned with the national health pational health workforce strategy/plan		
	Supporting Question	Ans (2019)	
	Do education plans for the HWF match health worker competencies with population, health systems, and health labour market needs?	Yes	Yes
Definition	Do plans take into account efforts to scale up transformative education and training?	Yes	Yes
	Do recognized institutes such as national public health institutes, universities and collaborating centres offer training courses on the implementation and monitoring of Health in All Policies and related concepts?	Yes	Yes
	Are strategic steps taken when considering and taking into account the workforce market needs and absorptive capacities for the education plan development?	Yes	Yes
Value	Yes (2019) Yes (2020)		
Level	UAE Public Sector		
Data Source	Ministry of Health and Prevention (MOHAP) – Public Policies De	partmen	t

Indicator Id	9.05	
Unique Reference Id	ID_238	
Name	Existence of institutional models for assessing and monitoring s for health service delivery	taffing needs
Possible Values	Yes/No/Partly	
	The following questions help determine the existence of institut for assessing and monitoring staffing needs for health service d	
	Supporting Question	Answer (2019) (2020)
Definition	Is there a mechanism and/or responsible body in charge of determining the number of health workers of a particular occupation required to effectively and safely deliver health services in health facilities?	Yes Yes
	Is there a mechanism to assess the workload of health workers in health facilities?	Yes Yes
Value	Yes (2019) Yes (2020)	
Level	UAE Public Sector	
Data Source	Ministry of Health and Prevention (MOHAP) – Public Policies De	partment

## 20.3 Module Summary

## 20.3.1 Governance and Health Workforce Policies – Key Facts

#### Health Workforce Governance

- Co-ordinated inter-sectoral health workforce agenda cutting across federal and private regulatory entities.
- Central Health Workforce Unit in the Ministry of Health.

#### Health Workforce Planning

- Well defined objectives, inter-sectoral stakeholders and committees involved in the health workforce planning processes.
- > Alignment of National Education Plan with the National Health Workforce Plan.
- > Structure in place for monitoring quantity and workload of health workers.

Table 14 - Module Summary - Governance and health workforce policies

#### 21. CHAPTER 13: MODULE 10 – HEALTH WORKFORCE

### INFORMATION SYSTEMS

Overview: This module defines indicators on the status of human resource for health information systems (HRHIS) systems for checking their reporting abilities against key regulations like IHR, WHO Code of Practise etc. and tracking of data pertaining to labour market areas. The benefits of data acquired in this module includes below key areas:

- Ascertains readiness of HRHIS for meeting international reporting requirements on health workforce
- Tracking of entry, stock and exit of resources from labour market
- Production of geocoded facility location data

### 21.1 Key Areas



Figure 16 - Module 10 Key Areas

## 21.2 Indicator Data

Indicator Id	10.01
Unique Reference Id	ID_239
Name	Ability of HRHIS to generate information to report on International Health Regulations
Possible Values	Yes/No/Partly
Definition	The following questions help determine whether HRHIS has the capacity to report on IHR and submit core indicators to the WHO Secretariat annually.
Value	No (2019) No (2020)
Level	UAE Public Sector
Recommendation	23.2.8 Recommendation for reporting capabilities of HRHIS for IHR
Data Source	Ministry of Health and Prevention (MOHAP)

Indicator Id	10.02	
Unique Reference Id	ID_240	
Name	Ability of HRHIS to generate information to report on implementation of the WHO Global Code of Practice on the International Recruitment of Health Personnel	
Possible Values	Yes/No/Partly	
Definition	This indicator will help assess whether the HRHIS has the capacity to report on the WHO Global Code of Practice on the International Recruitment of Health Personnel, and submit core indicators to the WHO Secretariat annually,	
Value	Partly (2019) Partly (2020)	
Level	UAE Public Sector	
Recommendation	23.2.9 Recommendation for reporting capabilities of HRHIS for WHO Code of Practise reporting	
Data Source	Ministry of Health and Prevention (MOHAP)	
Related Facts	<ul> <li>The Ministry of Health and Prevention (MOHAP) – UAE had submitted the WHO Global Code of Practise – National Reporting Instrument (NR) – 2021 form to WHO in September 2021.</li> <li>The form contained the filled responses for steps taken by UAE for implementing the code, Health Workforce stock data, Impact and challenges faced in migrant recruitment on account of COVID.</li> </ul>	

Indicator Id	10.04			
Unique Reference Id	ID_242			
Name	Ability of HRHIS to generate information for reporting on outputs from education and training institutions			
Possible Values	Yes/No/Partly			
Definition	The following questions help determine whether the HRHIS has report on outputs from education and training institutions, and indicators to the WHO Secretariat annually  Supporting Question	submit c	ore wer	
	Is there a master list of accredited education and training	(2019) No	(2020) No	
	institutions at national level?	NO	INO	
	If yes, is this master list geocoded?	No	No	
	Is this master list updated on a regular basis?	No	No	
	Do education and training institutions record the number of graduates by health workforce education and training, and by sex?	No	No	
	Is information on the number of graduates provided to the relevant national body on an annual basis?	No	No	
Value	No (2019) No (2020)			
Level	UAE Public Sector			
Recommendation	23.2.10 Recommendation for HRHIS in reporting on outputs from education institutions	on and tro	<u>iining</u>	
Data Source	Ministry of Health and Prevention (MOHAP)			

Indicator Id	10.05		
Unique Reference Id	ID_243		
Name	Ability of HRHIS for tracking the number of entrants to the la	bour mark	et
Possible Values	Yes/No/Partly		
	The following questions help determine whether the HRHIS has tracking the number of entrants to the labour market	nas ability fo	or
Definition	Supporting Question		swer (2020)
	Is there a system that provides information about the health workforce?	Yes	Yes
	If yes, does this system provide information on the inflows of the health labour market?	Yes	Yes
Value	Yes (2019) Yes (2020)		
Level	UAE Public Sector		
Data Source	Ministry of Health and Prevention (MOHAP)		

Indicator Id	10.06		
Unique Reference Id	ID_244		
Name	Ability of HRHIS to generate information to track active stock market	on the lab	our
Possible Values	Yes/No/Partly		
	The following questions help determine whether HRHIS has a information to track active stock on the labour market	ability to ge	enerate
Definition	Supporting Question	2 4444	swer (2020)
	Is there a system that provides information about the health workforce?	Yes	Yes
	If yes, does this system provide information on the stock of the health labour market?	Yes	Yes
Value	Yes (2019) Yes (2020)		
Level	UAE Public Sector		
Data Source	Ministry of Health and Prevention (MOHAP)		

Indicator Id	10.07		
Unique Reference Id	ID_245		
Name	Ability of HRHIS to generate information to track exits from the	e labour m	arket
Possible Values	Yes/No/Partly		
	The following questions help determine whether HRHIS has th generate information to track exits from the labour market	e ability to	
Definition	Supporting Question	Ansv (2019)	
	Is there a system that provides information about the health workforce?	Yes	Yes
	If yes, does this system provide information on the inflows of the health labour market?	Yes	Yes
Value	Yes (2019) Yes (2020)		
Level	UAE Public Sector		
Data Source	Ministry of Health and Prevention (MOHAP)		

Indicator Id	10.08	
Unique Reference Id	ID_246	
Name	Ability of HRHIS to generate geocoded information on the location of health facilities	
Possible Values	Yes/No/Partly	
Definition	The following questions help determine whether HRHIS has the ability to generate geocoded information on the location of health facilities	
Value	Partly (2019) Partly (2020)	
Level	UAE Public Sector	
Recommendation	23.2.11 Recommendation for HRHIS production of geocoded health facility locations	
Data Source	Ministry of Health and Prevention (MOHAP)	

### 21.3 Module Summary

#### 21.3.1 Health workforce Information Systems – Key Facts

- IHR Reporting: Manual email-based process for IHR reporting to WHO.
- WHO Global Code of Practise Reporting: Only Health Worker Stock data from Bayanati (HRHIS) is used for Code of Practise reporting on migrant worker recruitment.
- Outputs from Education Institutions Reporting: Bayanati (HRHIS) system does not track data pertaining to outputs from Health Education & Training institutes.
- Health Worker Tracking: Bayanati (HRHIS) has data for tracking Health Worker
   Entries, Stock and Exits from Federal Health Labor Market.
- Geocoded Location Tracking: Bayanati (HRHIS) does not track Geocoded facility locations.
- Recommendations: Provided for automation of IHR reporting, Tracking of Education Outputs, Geocoded Location of Facilities and Worker Training data.

Table 15 - Module Summary - Health workforce information systems

#### 22. CHAPTER 14: NHWA INTERNATIONAL COMPARISONS

#### 22.1 Overview

Key NHWA health workforce indicators are presented here pertaining to **Gender Distribution** and **Category-wise** health worker density per 10 000 population.

UAE's performance in these Indicators against selected chief countries are presented below to ascertain global health workforce comparability.

**Note**: All the indicator data present in this chapter are obtained from (WHOs - Global Health Workforce Statistics) and latest year values as available have been utilized.

#### 22.2 Gender Distribution Indicator

We are measuring gender distribution based on difference between percentage of male workforce and percentage of female workforce.

#### 22.2.1 Medical Doctor

As per below mentioned countries, the gap in Medical Doctors workforce between men and women is highest in UAE with 14.10%. In UK there is lowest gender distribution parity in Medical Doctor workforce with gap of 2.44%.

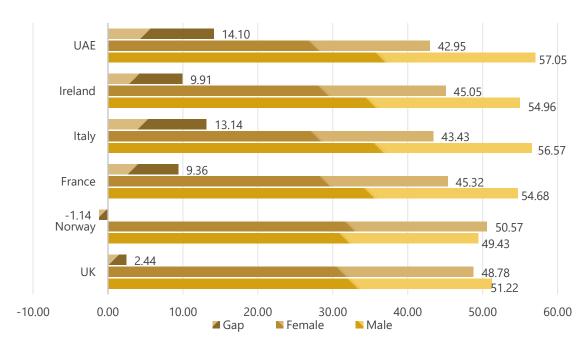


Figure 17 - Medical Doctor - Global Gender Comparison

#### 22.2.2 Nursing

As per below mentioned countries, the gap in Nursing workforce between men and women is highest in Japan with -84.99%. In UAE the gap between men and women in the Nursing workforce is -58.72%.

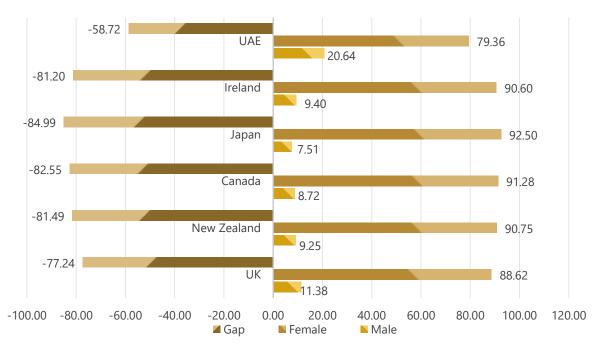


Figure 18 - Nurses - Global Gender Comparison

#### 22.3 Category-wise Health Worker Density indicator

#### 22.3.1 Medical Doctor per 10 000 population

As per below mentioned countries, highest Medical Doctor density per 10 000 population is in Italy with 80.13. In the UAE this figure is at 27.

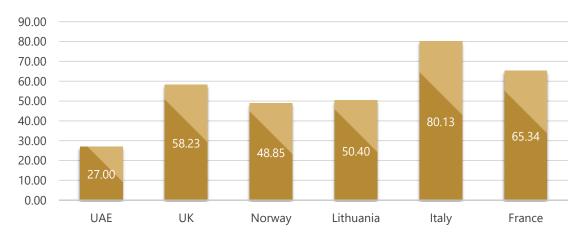


Figure 19 - Global Medical Doctor densities

#### 22.3.2 Nurses and Midwifery per 10 000 population

As per below mentioned countries, highest Nurse and Midwife density per 10 000 population is in Norway with 183.50. In the UAE this figure is at 98.22.

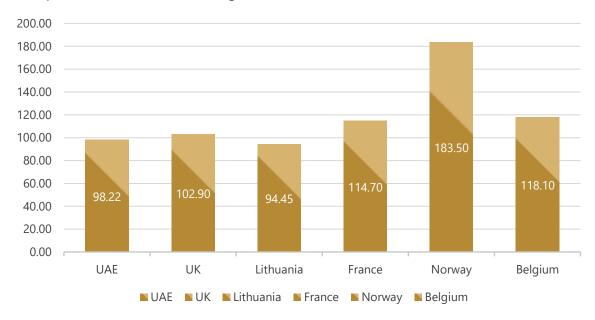


Figure 20 - Global Nurse and Midwife Density

### 22.3.3 Dentists per 10 000 population

As per below mentioned countries, highest Dentists density per 10 000 population is in Belgium with 10.77. In the UAE this figure is at 8.41.

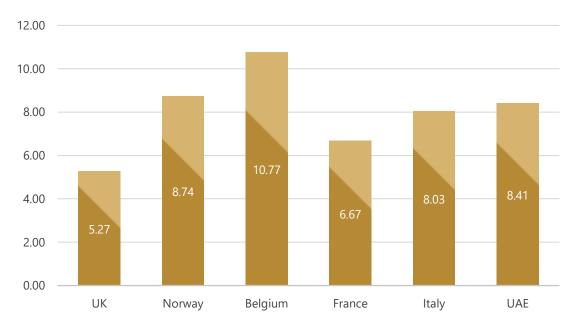


Figure 21 - Global Dentists Density

## 22.3.4 Pharmacists per 10 000 population

As per below mentioned countries, highest Pharmacist density per 10 000 population is in Belgium with 19.44. In the UAE this figure is at 13.71.

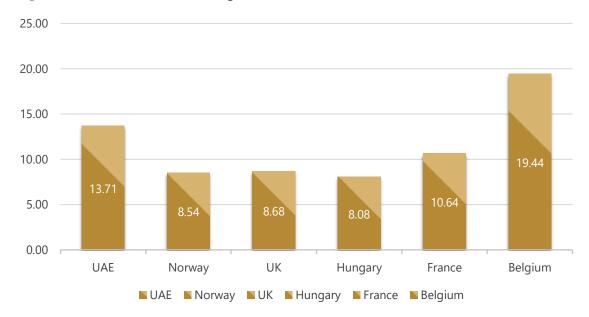


Figure 22 - Global Pharmacist Density

#### 23. CHAPTER 15: MOHAP RECOMMENDATIONS

#### Overview

The NHWA modules have certain indicators which are qualitative in nature and are used to assess the capabilities of a country's health workforce policies and regulations in improving the state of the health workforce. In the above-mentioned chapters pertaining to individual NHWA Modules, certain indicators are in the form of questions which have possible responses as Yes, No or Partly.

For those indicators wherein identified stakeholders have provided responses as No or Partly, We at MOHAP have analyzed those responses and are providing recommendations towards those questions whereby 100% indicator compliance can be achieved in UAE.

#### 23.1 Capability Indicator Status

#	Module	Total	Yes	No	Partly
2	Education & training	1	1	0	0
3	Education & training regulation and accreditation	9	6	0	3
4	Education finances	1	0	0	0
6	Employment characteristics and working conditions	6	2	0	3
7	Health workforce spending and remunerations	1	1	0	0
8	Skill-mix composition for models of care	3	3	0	0
9	Governance and health workforce policies	5	5	0	0
10	Health workforce information systems	7	3	2	2

Table 16 - Capability Indicator Status

## 23.2 MOHAP Recommendations

# 23.2.1 Recommendation for Accreditation of non-compulsory education and training institutions

Indicator	Accreditation mechanisms for education and training institutions and their programmes
Question	Are there national and/or subnational mechanisms for accreditation of health workforce education and training institutions and their programmes that are not compulsory?
Owner	Ministry of Education
	<ul> <li>This indicator ascertains non-compulsory areas for accreditation of health workforce education and training institutions and their programmes.</li> </ul>
Overview	<ul> <li>Education areas such as governance, student faculty, facilities, research, legal compliance etc. need to be accredited periodically to ensure standardized, high quality and relevant education is being imparted.</li> </ul>
	<ul> <li>Commission for Academic Accreditation (CAA) emphasizes the existence of an Industrial Advisory Board for each health education programme wherein MOHAP and other health authorities plan to design curriculum for health care workers and build new competency frameworks for Medicine, Pharma, Nursing and Dentistry.</li> </ul>
	<ul> <li>As per NHWA report of 2018, the accreditation standards were exempted for education and training institutes that fell under the free zones in UAE.</li> </ul>
	<ul> <li>However, for years 2019 and 2020, the accreditation procedures were established for free-zones however their implementation was not completed.</li> </ul>
	n: The established accreditation standards for Free-Zones based higher ons in the UAE should be implemented and mandatorily applied.

#### 23.2.2 Recommendation for implementation of accreditation standards for IPE

Indicator	Standards for interprofessional education (IPE)	
Question	Is interprofessional education included or reflected within national and/or subnational standards?	
Owner	Ministry of Education	
	<ul> <li>This indicator deals with inclusion of standards for IPE in educational accreditation.</li> </ul>	
Overview	<ul> <li>IPE education is a collaborative approach to learning resulting in improved knowledge and health outcomes.</li> </ul>	
	<ul> <li>IPE is regarded as an integral mitigation strategy towards global health workforce crisis which takes place in many different countries and healthcare settings across a range of income categories.</li> </ul>	
	<ul> <li>As per NHWA report of 2018 and even for year 2019, IPE training in UAE was encouraged but not mandatory.</li> </ul>	
	<ul> <li>However, 2020 onwards, despite still not being mandatory, it was heavily encouraged and promoted at graduate level as well as during the in-service training.</li> </ul>	
Recommendatio	n: IPE implementation should be made mandatory in Accreditation process.	

**Recommendation : IPE implementation** should be made **mandatory** in **Accreditation process**. Series of steps detailed below should be undertaken by licensed health education universities in order for successful accreditation of their IPE implementation.

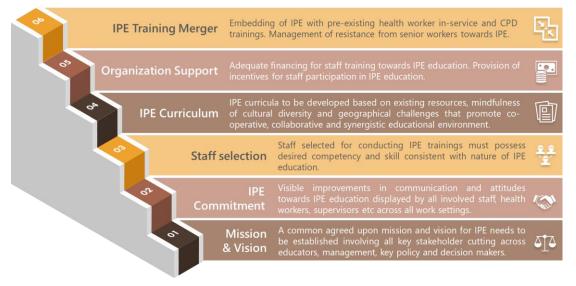


Figure 23 - Steps for accreditation of IPE

#### 23.2.3 Recommendation for integration of CPD into National Education Plan

Indicator	Continuing Professional Development	
Question	For occupations that have a national and/or subnational system for CPD, is it integrated into national education plans for the health workforce, for that occupation?	
Owner	Ministry of Health and Prevention	
Overview	<ul> <li>This indicator verifies the incorporation of CPD into the national education plan for health workforce.</li> </ul>	
	<ul> <li>CPD is used to describe learning activities that professionals partake in to develop and enhance their skills.</li> </ul>	
	<ul> <li>As per NHWA report of 2018 and till 2020, the CPD standards for health workforce education are not integrated with national education plan.</li> </ul>	
Recommendation : A standard structure for CPD needs to be established in order to ensure		

**Recommendation:** A standard **structure for CPD** needs to be **established** in order to ensure complete training and development of every individual healthcare worker along with certification for essential re-licensure. Integral aspects of **CPD** should be included in the **Ministry of Education's National Strategy of Higher Education 2030**.

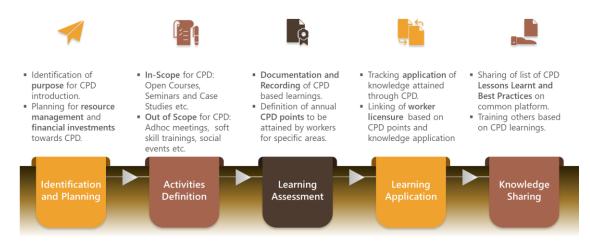


Figure 24 - CPD Inclusion process in National Education Plan

# 23.2.4 Recommendation for Regulation on Minimum Wage

Indicator	Regulation on minimum wage	
Question	Are health workers eligible to receive a minimal wage according to national/subnational laws?	
Owner	Ministry of Human Resources & Emiratisation	
	<ul> <li>This indicator checks the existence of national/regional policies regulating minimum wage.</li> </ul>	
	<ul> <li>Minimum wage is the minimum amount of remuneration that an employer is mandated to pay their employees for a given time period and for particular work performed.</li> </ul>	
	<ul> <li>This regulation ensures worker protection against excessively low and incommensurate wages.</li> </ul>	
Overview	<ul> <li>Regulation for Minimum Wage is present in the UAE public sector.</li> </ul>	
	<ul> <li>However, for years 2019 and 2020, there was no provision for Minimum Wage in the UAE private sector despite worker salaries being highly competitive and negotiable in addition to being simultaneously considerate of employees' basic needs.</li> </ul>	
	Title 3 - Article 63 of the Labor law mentions that the minimum wage and cost of living index is determined either in general or for a particular area or a particular profession by virtue of a decree and consent of the Cabinet.	
	Not needed since <b>UAE labour law</b> has introduced <b>Minimum Wage</b> for vate sector, effective from <u>February 2, 2022.</u>	

#### 23.2.5 Recommendation for Regulation on Social Protection

Indicator	Regulation on social protection	
Question	Is there a national policy or programme regarding leave entitlements to care for sick family members?	
Owner	Ministry of Human Resources & Emiratisation	
	<ul> <li>This indicator checks the existence for national policy regarding leave entitlements for taking care of sick family members.</li> <li>In the UAE Public Sector, regulations exist for all aspects of Social Protection.</li> </ul>	
Overview	<ul> <li>However, for years 2019 and 2020, in the UAE Private sector, there was no explicit provision for compassionate leaves for looking after sick family members or bereavement.</li> </ul>	
	<ul> <li>In such misfortunes, employees would request for leaves to be deducted from their annual leave, or consider unpaid leave or any other arrangement, which the employer would agree to.</li> </ul>	

**Recommendations: UAE labour law** has introduced **Compassionate Leave** ranging 3 to 5 days for **bereavement**, effective from **February 2**, **2022**.

Additionally, Fair amount of annual **leaves must be granted** to both genders towards looking after **sick family members** inclusive of below aspects;

- \* Family Member Definition: The list of family members for whom an employee may request sick leave for family care or bereavement purposes should be well defined.
- Terms: The total number of permissible days for such leave should be clearly stated. Employers should not be liable to pay employees for such leaves.
- **Evidences**: These sorts of leaves should be granted basis successful production of valid evidences that confirm the veracity of the reason for leave.
- Scope: Which kind of leaves that can considered under Compassionate Leaves should be clearly defined, E.g. Bereavement Leaves and Leave for taking care of sick family members.

# 23.2.6 Recommendation for Regulation on Dual Practise

Indicator	Regulation on Dual Practise	
Question	Is there a national policy or programme regarding;  1. health workers working in a public service provision role and a role external to public services, i.e. in a completely separate private environment?  2. health workers working in a public service provision role and a parallel role, i.e. in a private ward or clinic physically associated with a public facility but run as a separate business?  3. health workers working in a public service provision role and another role within the public service, i.e. where private services are offered inside a public facility but outside public service operating hours or space?	
Owner	Ministry of Human Resources & Emiratisation	
Overview	<ul> <li>This indicator checks the existence for national policies/laws regulating dual practice.</li> <li>Dual Practise entails health workers functioning in dual health service delivery sectors such as public on public, public on private and/or private on private.</li> <li>One of the main advantages of Dual Practise is supplementary income for health workers and drawback is that of potential compromise in quality of service. Thus, it needs to be regulated properly.</li> <li>For years 2019 and 2020, In UAE, Dual Practise was majorly regulated in public sector however not regulated in private sector.</li> </ul>	
<b>Recommendation :</b> In the UAE <b>private sector</b> , Laws need to be devised which facilitate flexible and ethical functioning of workers in <b>private on private</b> or <b>private on public</b> (Dual Practise) settings.		

#### 23.2.7 Recommendation for capacity of Field Epidemiology Training Programmes

Indicator	Applied epidemiology training programme		
Question	Is there an existence of an applied epidemiology training programme?		
Owner	Ministry of Health & Prevention		
	<ul> <li>This indicator checks the existence of Field Epidemiology Training Programmes (FETP) typically conducted by a country's Ministry of Health.</li> </ul>		
	<ul> <li>FETP comprise of lectures, workshops, technical discussions and field visits that strengthen public health workers' competency for detection and response towards international or local disease outbreaks.</li> </ul>		
Overview	As per NHWA report of 2018, A limited capacity for FETP existed in the UAE on account of an annual in-house epidemiology workshop conducted on 13th Dec 2018 which comprised of few MOHAP employees at the Training & Development Center (TDC).		
	<ul> <li>For 2019 and 2020 as well there was limited capacity for FETP on account brief workshops conducted by MOHAP with internal stakeholder participation only.</li> </ul>		

**Recommendation:** For a **sustainable capacity**, comprehensive Field Epidemiology Training Programmes utilizing **baselined training materials** should be undertaken each year with **multiple levels** (basic, intermediate and advanced) of training attended by **multiple stakeholders** across federal and private health regulation entities.

A comprehensive field epidemiology programme should exist comprising of below key areas;

- Developed training material: Surveillance disease systems and laboratory techniques based on actual epidemics should be included. Usage of Epidemiological cases studies revealing correct methods for outbreak data analysis and reporting. Inclusion of material having methods to deal with complex emergency situations.
- Organized training courses: Conducting of epidemiological workshops and field visits
  utilizing the baselined training material. Defined objectives for increasing participant
  readiness for complex emergency situations. Local staff employment for communicable
  disease surveillance.
- Multi-stakeholder participation: Multi-disciplinary stakeholders should participate in trainings based on existing programmes in other countries. Participants should be incentivized to work as field epidemiologists forming a cohort at country level. Participants should in turn be trained to conduct similar workshops on epidemiology.

#### 23.2.8 Recommendation for reporting capabilities of HRHIS for IHR

Indicator	HRHIS for reporting on International Health Regulations
Question	Does the Human Resource for Health Information System (HRHIS) have ability to generate information to report on International Health Regulations?
Owner	Ministry of Health & Prevention
Overview	<ul> <li>This indicator checks the reporting abilities of HRHIS system for International Health Regulations (IHR).</li> </ul>
	<ul> <li>IHR are legal regulations adopted by WHO for aiding countries in saving their population by reporting instances of local or foreign diseases to WHO through a designated IHR National Focal Point (NFP).</li> </ul>
	<ul> <li>In the UAE, all sectors report on public health events of global and national relevance through a regular reporting mechanism namely Daily Epidemic Reports within the UAE, which is overseen by MOHAP (IHR NFP).</li> </ul>
	<ul> <li>As per NHWA report of 2018, the system for IHR reporting involved manually entered form-based reports that are emailed to WHO.</li> <li>This is applicable for 2019 and 2020 as well.</li> </ul>

**Recommendation:** This current email **reporting system** needs to be **upgraded** to an **integrated electronic platform (HRHIS) system** encompassing national and local levels, as well as human and animal health sectors.

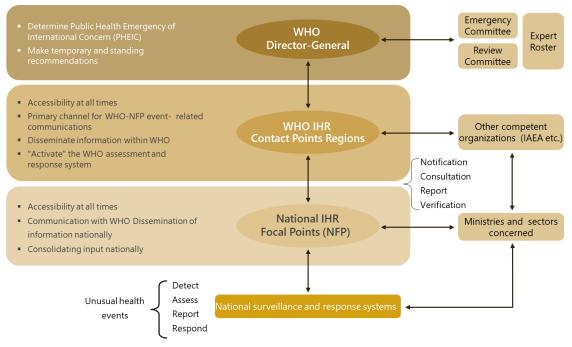


Figure 25 - IHR Framework

# 23.2.9 Recommendation for reporting capabilities of HRHIS for WHO Code of Practise reporting

Indicator	HRHIS for WHO Code of Practice reporting		
Question	Does the Human Resource for Health Information System (HRHIS) have ability to generate information to report on implementation of the WHO Global Code of Practice on the International Recruitment of Health Personnel?		
Owner	Ministry of Health & Prevention		
	<ul> <li>This indicator checks the ability of HRHIS systems towards reporting of WHO Global Code of Practise.</li> </ul>		
	<ul> <li>The WHO Global Code of Practise provides a platform on which countries report their policy and statistical data related to the International Recruitment of their migrant workforce.</li> </ul>		
	<ul> <li>MOHAP (UAE) had submitted data on WHOs' National Reporting Instrument (2018) link in the year 2019.</li> </ul>		
Overview	<ul> <li>The Policy data for which was manually collected from multiple stakeholders across MOHAP and MOHRE.</li> </ul>		
	<ul> <li>The Statistical workforce data was manually collected from all healthcare regulator entities across MOHAP, DOH and DHA.</li> </ul>		
	<ul> <li>In 2019, From the HRHIS (Bayanati) and other licensing systems, only Worker Stock data was being submitted and not Country of Training data.</li> </ul>		
Recommendation: Country of Training data needs to be captured in the Bayanati (HRHIS) system and accordingly leveraged for WHO Global Code of Practise reporting.			

# 23.2.10 Recommendation for HRHIS in reporting on outputs from education and training institutions

Indicator	HRHIS for reporting on outputs from education and training institutions
Question	Does the Human Resource for Health Information System (HRHIS) have ability to generate information for reporting on outputs from education and training institutions?
Owner	Ministry of Health & Prevention
Overview	<ul> <li>This indicator checks the reporting abilities of HRHIS system towards the outputs from education and training institutions.</li> <li>These outputs typically constitute below mentioned areas of accredited education and training institutions:         <ul> <li>Annual updated list of accredited education &amp; training institutions and their programmes</li> <li>Applications/Admissions/Enrollments made towards these programmes</li> <li>Faculty to Student ratios</li> <li>Successful graduates' data</li> <li>Dropouts data</li> </ul> </li> <li>Benefits for containing outputs for education and training institutions in the HRHIS system:         <ul> <li>Aids planning towards health workforce projection and capacity</li> <li>Supports budgetary considerations for new job creation</li> <li>Promotes judicious international health workforce recruitment</li> <li>Optimizes training needs for health workforce</li> <li>Facilitates collaboration between health and education ministries</li> <li>Derives core indicators which can be submitted to WHO Secretariat annually</li> </ul> </li> <li>As per NHWA report of 2018, the Bayanati HRHIS System only contained the educational qualification details of the employees and not the education outputs. This is applicable for 2019 and 2020 as well.</li> </ul>
	The MOHAP - Licensing system as well does not contain the educational output details of the employees  AOHAP - Licensing system should have access to such data upon completion.

**Recommendation:** MOHAP – Licensing system should have access to such data upon completion of Enterprise Data Warehouse (EDW) solution which will have Ministry of Education systems and Licensing System as source data systems.

# 23.2.11 Recommendation for HRHIS production of geocoded health facility locations

Indicator	HRHIS for producing the geocoded location of health facilities	
Question	Does the Human Resource for Health Information System (HRHIS) have ability to generate geocoded information on the location of health facilities?	
Owner	Ministry of Health & Prevention	
	<ul> <li>This indicator checks the existence of geocoded location of health facilities in the HRHIS system.</li> </ul>	
	<ul> <li>Geocoded location corresponds to the latitudinal and longitudinal location tracked down to nearest constituent town, ward or neighborhood of that particular health facility on the earth's surface.</li> </ul>	
	Methods of geocoding typically include below areas:	
Overview	<ul> <li>Using GPS devise for facility location.</li> <li>Satellite imagery and aerial photography platforms like Google Map, Google Earth etc.</li> <li>Using scanned and georeferenced hand-drawn maps.</li> <li>Location determination through existing maps.</li> </ul>	
	<ul> <li>For 2019, The geocoded health facilities location data is not captured in Bayanati System.</li> </ul>	
	<ul> <li>Currently MOHAP-Licensing system has geocoded facility url links for some of the health worker staff.</li> </ul>	
Recommendation: MOHAP – Licensing system should be upgraded to store the geocoded locations of all the facilities associated with each staff.		

#### 24. CHAPTER 16: CHALLENGES

#### 24.1 General Challenges

The National Health Workforce Account (NHWA) was formulated as a means to meet the below mentioned global health workforce challenges faced by countries:

- Shortage of national health workforce
- Provision of high-quality education and training that supports the needs of health systems
- Equitable deployment of health workers to match populations' needs
- Performance monitoring to ensure high-quality care nationwide
- Health workforce promotion and job retention

The NHWA programme can aid countries to address or reconsider major policy questions related to current HWF challenges and optimizing planning systems such as:

- Is the current health workforce stock sufficient, skilled and accessible for providing quality services thereby resulting in satisfaction of population needs?
- Are the identified gaps in health workforce situation addressable through optimal resource allocation, formulation of effective policies, bolstering of public and private sector partnerships and making sound investments in education and workforce production?
- What is the financial feasibility in terms of fiscal investment (salaries) and inter-sectoral negotiations for implementing policies that improve health workforce performance?
- Can the health workers entry into the labour market counterbalance the exits?
- Can financial incentives attract health workers in underserved areas and aid in job retention and balanced geographical distribution?

#### 24.2 Challenges in NHWA Data Collection

The biggest challenge in the accurate data collection for all NHWA Modules in the UAE was that data is scattered across 7 emirates, multiple regulatory ministries and the private sector. For each NHWA module, identification of the correct stakeholder for the respective data was the key step that was taken during a NHWA Orientation workshop which included designated individuals from each Ministry in the UAE. Despite this initiative, several indicator data was not successfully obtained due to unavailability with the respective stakeholder.

The specific module-wise data collection challenges are present below;

#### 24.2.1 Module 1 – Active Health Workforce Stock

Indicator	Share of foreign-trained health workers
Overview	<ul> <li>This indicator focusses on health workers who have obtained qualification degree outside of the UAE and practice within UAE.</li> <li>We contacted the official multiple healthcare regulatory entities for acquiring Manpower data with different disaggregation's like gender, age groups, sector, training etc.</li> <li>For Training data, we essentially sought fields such as Degree Name, Institute Name, Graduation Date, Country of Training etc.</li> </ul>
Challenge	Majority of the contacted stakeholders responded with partial or complete unavailability of such kind of Training data of their health workers.
Action	We shall request the concerned entities to mandatorily <b>start tracking</b> the above-mentioned data for <b>existing employees</b> and make this data a licensing <b>requirement</b> for <b>new employee</b> onboarding process.

## 24.2.2 Module 2 – Education & Training

24.2.2 Woddie 2 – Eddeation & Training		
Indicators	Applications for education and training Ratio of admissions to available places Exits/drop-out rate from education and training programmes Graduation rate from education and training programmes	
Overview	The above-mentioned indicators are pertaining to inputs (Applications, Admissions) and outputs (graduates, dropouts from Higher Health Education Institutions.	
Challenge	<ul> <li>We have received the numerator values for above indicators from Ministry of Education (MOE) however still need the denominator values for these indicators.</li> </ul>	
	<ul> <li>For E.g.: Data for number of Applications and Admissions for higher health education programmes is present however; Data for the number of available places for those programmes is not.</li> </ul>	
Action	<ul> <li>MOE collect education and training based statistical and financial data from their individual licensed universities using the Centre for Higher Education Data and Statistics (CHEDS) data collection process.</li> </ul>	
	<ul> <li>We have provided a comprehensive pending data items file (present below) in relation to above indicators to the Ministry of Education.</li> </ul>	
	<ul> <li>They will need to share below file with each of the individual higher health education institutions for filling after obtaining necessary approvals from their Undersecretary.</li> </ul>	
	Mod 2 - Missing Data.xlsx	

#### 24.2.3 Module 4 – Education Finances

Indicators	Total expenditure on health workforce education Average tuition fee per student Investment in transformative education and training Expenditure per graduate on health workforce education Cost per graduate of medical specialist education programmes Cost of qualified educators per graduate
Overview	These indicators focus around expenditures and investments incurred towards health workforce education.
Challenge	<ul> <li>MOE has shared with us Total Expenditure on Higher Education across all specializations however expense data specific to Higher Health Education, Graduates, Tuition Fee and Educators has not been shared due to unavailability.</li> </ul>
	<ul> <li>Accordingly, we have provided a comprehensive pending data items form file (present below) in relation to above indicators to the MOE.</li> <li>We recommend MOE to use these forms as reference for any future data collection from their licensed individual higher health</li> </ul>
Action	education institutions after obtaining necessary approvals from their Undersecretary.  Mod 4 - Missing Data.xlsx

### 24.2.4 Module 5 – Health Labour Market Flows

Indicators	Graduates starting practice within one year Replenishment rate from domestic efforts Entry rate of foreign health workers	
Overview	<ul> <li>Data in this module mainly relates to newly active workers - Local, Expat or Fresh Graduates, who have just entered the UAE health labour market for the first time in a given year.</li> <li>Prior Work History and Graduation History of the workers is needed to fulfil these criteria.</li> </ul>	
Challenge	<ul> <li>Majority of contacted stakeholders have not entirely captured the Prior Work History inclusive of Prior Company Name, Prior Company – Country, Prior Company Service Duration etc.</li> <li>Similar situation for Graduation/Training data.</li> </ul>	
Action	We shall request the concerned entities to mandatorily start tracking the above-mentioned data for <b>existing employees</b> and make this data a licensing requirement for <b>new employee onboarding</b> process.	

### **Indicator**

# Voluntary exit rate from health labour market Involuntary exit rate from health labour market

- Data in this module mainly relates to previously existing active workers who had left the UAE Health Labour Market in a given year for below possible reasons;
  - Voluntary Emigration, temporary leave, change of sector, early retirement etc.
    - Involuntary death, retirement (excluding early retirement), suspension from work, long-term illness etc.

### Overview

- Resignation details such as length of service and resignation reason help fulfil above criteria.
- In addition to resignation details of health workers, their Emirates ID
   (United Arab Emirates Resident Identity Card) can help track actual
   exist from UAE health labour market by verification across multiple
   job resignations within the country.

## Challenge

 Entities are typically tracking Health Worker licenses which have been cancelled or blocked or de-activated or suspended etc. and not the resignations.

 Emirates-ID is typically not captured for health workers licensed for the first time in the UAE and on account of data sensitivity is shared with utmost caution.

#### **Action**

We shall request the concerned entities to mandatorily start **tracking the health worker resignation** details in addition to their licensing status and also capture the **Emirates-ID** even during first time licensure.

Indicator	Vacancy rate	
0	<ul> <li>Data in this module mainly relates to Ratio of unfilled healthcare job posts to total number of posts</li> </ul>	
Overview	<ul> <li>We have received data from MOHRE for healthcare job vacancies in Private Sector from the Tawteen system.</li> </ul>	
Challenge	<ul> <li>MOHRE has a Tasheel system which contains all job work permits however is not integrated with the Tawteen system. Due to which Filling of vacancies data is not captured.</li> </ul>	
	<ul> <li>Majority of the public sector healthcare entities do not have the healthcare job vacancies data.</li> </ul>	
Action	We shall request the concerned <b>Public</b> and <b>Private</b> healthcare entities to mandatorily start <b>tracking the job vacancies</b> and <b>end of year filling</b> status of the same.	

## 24.2.5 Module 6 – Employment Characteristics and Working Conditions

Indicator	Health workers with a part-time contract	
Overview	This indicator is applicable for those health workers who work below national standard working hours and across multiple sectors as well.	
Challenge	<ul> <li>Majority of contacted stakeholders do not have this data readily available.</li> </ul>	
Action	<ul> <li>In the UAE, there are rare occasions where professionals opt for working across multiple sectors and need permit from MOHRE for undertaking part-time work.</li> </ul>	
	<ul> <li>We shall request the concerned <b>Public</b> and <b>Private</b> healthcare entities mandatorily <b>track Part-Time</b> health workers working across multiple facilities internal or external to those entities.</li> </ul>	

# 24.2.6 Module 7 – Health Workforce Expenditure

Indicators	Total expenditure on health workforce Total expenditure on compensation of health workers Entry-level wages and salaries	
Overview	<ul> <li>These indicators correspond to the total expenditure inclusive of compensations, salaries, social contributions and training incurred on health workforce.</li> <li>We have received health worker expenditure and salaries data from all entities except DOH and DHCC.</li> </ul>	
Challenge	DOH and DHCC need to individually collect these salaries and expenditure information from each of their constituent health facilities.	
Action	We shall recommend to these entities the usage of <b>integrated systems</b> to capture <b>workforce salaries</b> and overall <b>expenditure</b> across their facilities.	

# 25. Glossary

Source: WHO - (National Health Workforce Account - A Handbook)

Term	Definition	
	A process by which an officially approved body, on the basis of assessment of learning outcomes and/ or competences according to different purposes and methods, awards qualifications (certificates, diplomas or titles), or grants equivalences, credit units or exemptions, or issues documents such as portfolios of competences. The term accreditation applies to the evaluation of the quality of an institution or a programme as a whole.	
Accreditation	<ul> <li>Accreditation mechanisms: Mechanisms and procedures for implementation of an accreditation process.</li> <li>Accreditation standards: Standards that guide health workforce education programme development and evaluation, facilitate diagnosis of strengths and weaknesses relating to the education programme, and stimulate quality improvement.</li> <li>Accreditation systems: A system that is: based on standards; supported by a legislative or legal instrument; independent; transparent; non-profit-making; accountable; representative of, but independent from all major stakeholders; and efficiently administered.</li> </ul>	
Active health worker	One who provides services to patients and communities (practising health worker) or whose medical education is a prerequisite for the execution of the job (e.g. education, research, public administration) even if the health worker is not directly providing services (professionally active health worker). If data are not available for practising or professionally active health workers, data with the closest definition can be used, such as "health worker licensed to practice".	
Active health workforce stock	This comprises of the size, composition and distribution of health workforce within a country.	
Admissions	The number of applications which successfully met the entry criteria of education programmes and are thus offered Admissions for the 1st year of those education programmes.	
Advanced practice nurse	A registered or other professional nurse who has acquired the expert knowledge base, complex decision-making skills and clinical competencies for expanded practice, the characteristics of which are shaped by the context and/or country in which the nurse has credentials to practise. A master's degree is recommended for entry level.	
Ambulatory care	Institution with Provision of health care services directly to outpatients in daycare or home care settings.	
Ancillary Services	Institution with Provision of patient transportation and labs (medical, diagnostic, dental) etc. services.	

Term Definition		
Applications	The number of applications which successfully met the entry criteria of those programmes and are thus offered Admissions for the 1st year of education programmes.	
Compensation of employees	The total remuneration, in cash or in kind, paid by an enterprise to an employee in return for work performed by the latter during the accounting period. It includes wages, salaries, and all forms of social benefits, payments for overtime or night work, bonuses, allowances, as well as the value of in-kind payments such as the provision of uniforms for medical staff.	
Training that is beyond clinical update and includes wide-ranging complike research and scientific writing; multidisciplinary context of patient of professionalism and ethical practice; communication, leadership, manage and behavioral skills; team building; information technology; auditing; appropriate attitudinal change to ensure improved patient service, resecute outcomes, and attainment of the highest degree of satisfaction by stake. The form of continuing professional development (CPD) may include: conferences; training days; peer review; clinical audit; reading journals; conferences; e-learning activity. CPD may be included in national stand conduct, performance and ethics that govern health workers.  Continuing professional development (mandatory)  National systems for continuing CPD may be voluntary or mandatory. No systems may include the requirement for both verifiable and general are verifiable CPD. Verifiable CPD is activity that meets an agreed definition and for which there is documentary evidence that the health worker has undertaken CPD with concise educational aims and objectives; clear and outcomes; and quality controls.		
Domestic trained health worker	A health worker who obtained his/her first qualification in the country where s/he is entitled to practice.	
Entrants	New students to the institutions who joined in the starting of the academic year.	
Enrolments	The number of students who are actually attending the classes of the education programmes.	
Family medicine practitioner	Part of generalist medical practitioners classified in ISCO-08 code 2212. Also referred to as general practitioners and in some countries considered as a specialization, they provide person-centred continuous and comprehensive medical care to individuals and families in their communities. This group does not include resident medical officers, medical interns or other generalist medical practitioners not in general practice activities.	
A health training programme with field investigations to develop exspecialist skills based on practical application of epidemiological metraining programme (FETP)  Basic level: for local health staff, comprising limited classre interspersed throughout 3–5 months on-the-job field assibuild capacity to conduct timely outbreak detection, public response, and public health surveillance.		

Term Definition		
	<ul> <li>Intermediate level: for district/regional epidemiologists, comprising limited classroom hours interspersed throughout 6–9 month on-the-job mentored field assignments to build capacity to conduct outbreak investigations, planned epidemiologic studies, and public health surveillance analyses and evaluations.</li> <li>Advanced level: using a national focus for advanced epidemiologists, it consists of limited classroom hours interspersed throughout 24-month mentored field assignments to build capacity in outbreak investigations, planned epidemiologic studies, public health surveillance analyses and evaluations, scientific communication and evidence-based decision-making for development of effective public health programming.</li> </ul>	
Foreign-born health worker	A health worker born in a country other than the one in which s/he performs health-related activities.	
Foreign-trained health worker	A domestic health worker who obtained his/her qualification (degree) in another country and is entitled to practise in the receiving country.	
Government Administration	Institutions responsible for Administration and formulation of government health policies and financing. Eg: Ministry of Health, Local Health regulators.	
Graduate	An individual who has successfully completed an education programme, according to the International Standard Classification of Education 2011.	
Hospital	Institution with provision of medical, diagnostic and treatment services to Inpatients.	
The health information system provides the underpinnings for decision and has four key functions:  (i) data generation, (ii) compilation, (iii) analysis and synthesis, and (iv communication and use. The health information system collects data and other relevant sectors, analyses the data, ensures their overall querelevance and timeliness, and converts the data into information for herelated decision-making.		
Health workforce education and training institution	An established institution that provides education as its main purpose, such as a school, college, university or training centre. Such institutions are normally accredited or sanctioned by the relevant national education authorities or equivalent to award qualifications. Educational institutions may also be operated by private organizations, such as religious bodies, special interest groups or private educational and training enterprises, both for profit and non-profit.	
Health workforce education and training place  A place may be offered, by a health workforce education and training in to an applicant who meets the published minimum admission requirem particular programme. The number of places denotes the capacity of an education and training institution and its programmes.		
Health workforce education and training programme		

Term	Definition	
	health and enable the training of new health workers. Health workforce education and training programmes will often have a numerus clauses that restricts the number of places for a given programme.	
Health workforce planning	Strategies that address the adequacy of the supply and distribution of the health workforce according to policy objectives and the consequential demand for health labour.	
Health Worker Density	Health Worker Density includes the total number of health workers across healthcare specializations such as Medical Doctors, Nurses, Dentists, Pharmacists, Technicians etc. in a given country in terms of 10,000 population.	
Higher education	Includes "all types of studies, training or training for research at the post- secondary level, provided by universities or other educational establishments that are approved as institutions of higher education by the competent State authorities".	
Human resources for health	All persons engaged in actions whose primary intent is to enhance health (WHO definition). Three categories of workers relevant for health workforce analysis can be distinguished:  Those with health vocational education and training working in the health services industry  Those with training in a non-health field (or with no formal training) working in the health services industry, and  Those with health training who are either working in a non-healthcare related industry, or who are currently unemployed or not active in the labour market	
In-service training	Training received while one is employed in the health sector.	
International Health Regulations (2005)	An international legal instrument that is binding on 196 countries across the globe, including all Member States of WHO. Its aim is to help the international community prevent and respond to acute public health risks that have the potential to cross borders and threaten people worldwide.	
Inter-professional education	When two or more health professionals learn about, from and with each other to enable effective collaboration and improve health outcomes. "Professional" is an all-encompassing term that includes individuals with the knowledge and/or skills to contribute to the physical, mental and social well-being of a community.	
Licensure	The granting of a permit (license) or mandatory certification to practise in the appropriate field of health, issued by a legitimate regulatory body within the profession.	
Lifelong learning	All general education, vocational education and training, non-formal education and informal learning undertaken throughout life, at all levels and all settings, resulting in an improvement in knowledge, skills and competences, which may include professional ethics.	

Term	Definition		
Medical doctor or physician: generalist	Generalist medical practitioners (ISCO 2008 code 2211) including family and primary care doctors, who diagnose, treat and prevent illness, disease, injury, and other physical and mental impairments and maintain general health in humans through application of the principles and procedures of modern medicine. They plan, supervise and evaluate the implementation of care and treatment plans by other health-care providers. They do not limit their practice to certain disease categories or methods of treatment, and may assume responsibility for the provision of continuing and comprehensive medical care to individuals, families and communities.		
Medical doctor: specialist	Specialist medical doctors (ISCO 2008 code 2212) diagnose, treat and prevent illness, disease, injury and other physical and mental impairments using specialized testing, diagnostic, medical, surgical, physical and psychiatric techniques, through application of the principles and procedures of modern medicine. They plan, supervise and evaluate the implementation of care and treatment plans by other health-care providers. They specialize in certain disease categories, types of patient or methods of treatment, and may conduct medical education and research activities in their chosen areas of specialization.		
Newly active health worker	A health worker who starts activity in the given year in the given profession.		
Others (Facilities)	Non-clinical institutions such as Police, Private Companies, Airlines, Clubs etc.		
Public expenditure	Expenditure from public funds. Public funds are state, regional and local government bodies and social security schemes. Public capital formation includes publicly-financed investment in facilities plus capital transfers to the private sector for construction and equipment.		
Re-licensure	Recertifying a health worker as having attained the standards required to practise a particular occupation.		
Remuneration	Average gross annual income, earned by employees or those self-employed, i.e. income per year and per person, before any deductions are made for social security contributions or income tax. A person may have more than one qualifying job in any given reference period.		
Residential Care	Institution with provision of nursing, supervisory or other care as needed by residents.		
Retailers	Institutions selling medical goods to general public. Eg: Pharmacies , Medical Stores.		
Skill mix	A broad term that refers to the combination or grouping of different categories of staff in the workforce, or the demarcation of their roles and activities. It is also used to describe the mix of posts, grades or occupations in an organization (as in "grade mix").		
	Buchan and O'May offer the following definition in the context of health-care provision:		
	<ul> <li>a combination of skills available at a specific time</li> </ul>		

Term	Definition	
Term	<ul> <li>a mix of posts in a given facility</li> <li>a mix of employees in a post</li> <li>a combination of activities that are comprised in each role</li> <li>differences across occupational groups such as nurses and physicians or between various sectors of the health system, or</li> <li>a mix within an occupational group such as the different types of nursing providers with different levels of training and different wage rates.</li> </ul>	
Social accountability	The obligation of an authorized body to direct its education, research, and service activities towards addressing the priority health concerns of the community, region, and/or nation it has a mandate to serve.	
Social determinants of health	The conditions in which people are born, grow, work, live, and age, and the wider set of forces and systems shaping the conditions of daily life. These forces and systems include economic policies and systems, development agendas, social norms, social policies and political systems.	
Specialist surgical workforce	Includes licensed and qualified physician surgeons, anaesthesiologists and obstetricians.	
Subnational level	To be defined according to the specific conditions, governing structures, and constitutional provisions existing in a given country. Disaggregation based on administrative boundaries down to the first or second subnational level is recommended (depending on the structure of administrative boundaries and the size of subnational territories), without overlaps between the administrative units. Examples for subnational administrative units are states, regions, provinces, counties, and districts.	
Total expenditure on the health workforce	The sum of expenditures on compensation of employees (FP.1): wages and salaries (FP.1.1); social contributions (FP.1.2); all other costs related to employees (FP.1.3); self-employed professional remuneration (FP.2). Expenditure on mandatory continuing professional development should be included within social contributions.	
Total public expenditure on health workforce education	Current and capital expenditure expressed as a percentage of gross national income (or gross national product) in a given financial year. This indicator shows the proportion of income spent by government authorities on health workforce education over a given financial year. This can also be calculated based on gross domestic product.	
Transformative (health workforce) education	The sustainable expansion and reform of health workforce education and training to increase the quantity, quality and relevance of health workers, and in so doing strengthen national health systems and improve population health outcomes.	
Unemployment	All persons of working age who are qualified for a job, are not in employment, have carried out activities to seek employment during a specified recent period, and are currently available to take up employment given a job opportunity.	
Vacancy rate	The proportion of total posts that are vacant according to the definition of the job vacancy, expressed as a percentage of total positions, both filled and	

Term	Definition	
	unfilled.	



